COMMITTEE ON FOREIGN INVESTMENT IN THE UNITED STATES

ANNUAL REPORT TO CONGRESS

Report Period: CY 2020



This page is intentionally left blank.

CFIUS ANNUAL REPORT TO CONGRESS

REPORT PERIOD: CY 2020

This page is intentionally left blank.

CFIUS - ANNUAL REPORT TO CONGRESS - CY 2020 Table of Contents

The Committee on Foreign Investment in the United States	viii
SECTION I: COVERED TRANSACTIONS	1
Introduction	1
A. Information Regarding 2020 Covered Transaction Declarations	4
1. Information Regarding 2020 Declarations	6
2. Declarations by Country or Economy, 2018-2020	11
3. Information on Committee Turnaround for Acceptance	13
4. Waivers Granted of Mandatory Filing Requirement	14
B. Information Regarding 2020 Covered Transaction Notices	15
C. Specific, Cumulative, and Trend Data for Covered Transactions, Withdrawals, and Investigations	16
1. Committee Turnaround of Comments, Acceptance, Notices	18
D. Covered Notices by Business Sector and Country	19
1. Covered Notices by Business Sector of U.S. Companies, 2011-2020	19
2. Covered Notices by Country or Economy, 2018-2020	35
E. Withdrawn Notices	39
F. Mitigation Measures and Conditions	40
G. Perceived Adverse Effects of Covered Transactions	43
H. Compliance Plans and Assessment of Compliance with Mitigation Agreements and Conditions	47
I. Non-Notified Transactions	48
J. Committee Hiring	49

Table of Contents, continued

SECTION II: CRITICAL TECHNOLOGIES	.50
A. Whether There Is Credible Evidence of a Coordinated Strategy to Acquire Critical Technology Companies	.50
1. Key Judgments	.50
2. Summary of Foreign M&A Activity in the United States	.51
3. Frequency of Activity by Countries and Companies	.51
B. Whether Foreign Governments Used Espionage Activities to Obtain Commercial Secrets Related to Critical Technologies	
1. Key Finding	.52
SECTION III: FOREIGN DIRECT INVESTMENT IN THE UNITED STATES BY COUNTRIES THAT BOYCOTT ISRAEL OR DO NOT BAN TERRORIST ORGANIZATIONS	.54
A. Summary of Findings and Conclusions of Study	.54
B. Study Methodology	.55
C. Detailed Findings of Study	.56
APPENDIX	.58

This page is intentionally left blank.

The Committee on Foreign Investment in the United States

Authority and Composition

The Committee on Foreign Investment in the United States (CFIUS or the "Committee") is an interagency body of the U.S. Government that is authorized by law to review certain transactions involving foreign investment in the United States. The review is solely to determine the effect of the transaction on the national security of the United States.

CFIUS member agencies include the Departments of the Treasury (chair), State, Defense, Justice, Commerce, Energy, and Homeland Security; the Office of the United States Trade Representative; and the Office of Science and Technology Policy within the Executive Office of the President. The Office of the Director of National Intelligence and the Department of Labor are ex-officio members, and five White House offices are observers. As needed to assess the national security effects of a transaction, CFIUS involves other federal government agencies in its reviews, such as the Departments of Transportation, Health and Human Services, and Agriculture.

CFIUS operates pursuant to section 721 of the Defense Production Act of 1950, as amended (Section 721), and as implemented by Executive Order 11858, as amended, and the regulations at chapter VIII of title 31 of the Code of Federal Regulations (C.F.R.).

On August 13, 2018, the Foreign Investment Risk Review Modernization Act of 2018 (FIRRMA) was enacted, which, among other things, amended Section 721.¹ FIRRMA strengthened and modernized CFIUS to enhance its ability to address national security concerns, including by broadening the authorities of the President and CFIUS to review and take action to address any national security concerns arising from certain non-controlling investments and real estate transactions involving foreign persons. FIRRMA also made various amendments and changes to the CFIUS review process. Certain of the amendments and changes took effect immediately upon enactment; others took effect after enactment, with the remainder of changes taking full effect in 2020 and through implementing regulations.

Process

With the exception of certain transactions that are subject to the mandatory filing requirement authorized under FIRRMA, parties voluntarily submit declarations or notices of transactions to CFIUS. CFIUS also has had, and continues to have, the authority to review pending or completed transactions even absent a voluntary filing by the parties if a member of the Committee has reason to believe that the transaction is subject to CFIUS jurisdiction and may raise national security concerns.

Until FIRRMA's enactment, CFIUS was required to complete a "review" of a notified transaction within 30 days. CFIUS could initiate an "investigation" that could last up to 45 additional days if CFIUS determined that it needed additional time to complete its assessment following the conclusion of the "review" period. Immediately upon enactment of FIRRMA, the review period was extended from 30 days to 45 days. The investigation period remains 45 days.

FIRRMA modernized CFIUS's processes to better enable timely and effective reviews of transactions falling under its jurisdiction, including by introducing the concept of a declaration: an abbreviated

¹ Prior to FIRRMA, Section 721 was last amended by the Foreign Investment and National Security Act of 2007 (FINSA).

notification to which the Committee must respond within a 30-day assessment period as an alternative to a voluntary notice, which has been the traditional means of filing a transaction with CFIUS.

CFIUS will conclude all action with respect to a transaction (*i.e.*, clear it to proceed if it has not already closed) if it determines that the transaction does not pose any unresolved national security concerns, that any national security concerns are adequately addressed by laws other than Section 721 and the International Emergency Economic Powers Act (IEEPA), or that mitigation measures agreed to or imposed by CFIUS address any unresolved national security concerns. If CFIUS determines that the transaction poses unresolved national security concerns, it will refer the transaction to the President unless the parties choose to abandon the transaction. The President may suspend or prohibit the transaction, including by requiring divestment. By law, the President has 15 days after completion of CFIUS's investigation to make a decision. The President must publicly announce such a decision.

CFIUS will seek mitigation measures or refer a transaction to the President only after such action is justified in a detailed written analysis of the national security risk posed by the transaction. CFIUS determinations are confirmed at senior levels by all CFIUS member agencies.

With limited exceptions, any transaction submitted to CFIUS for review that CFIUS determines is subject to its jurisdiction—*i.e.*, a "covered transaction" or equivalent under the regulations at chapter VIII of title 31 of the C.F.R.—and for which it concludes all action receives a "safe harbor." This means that CFIUS and the President will not subject the transaction to review again, absent certain exceptional circumstances (*e.g.*, discovery of material misstatement).

By law, CFIUS does not publicly disclose information provided to CFIUS by parties to a transaction, nor does it reveal the fact that parties have submitted a transaction for review.

Critical Technologies Pilot Program

On October 11, 2018, the Department of the Treasury, as chair of CFIUS, issued temporary regulations to protect U.S. companies with critical technologies from potentially harmful foreign investments (the "Pilot Program"). See 83 Fed. Reg. 51322 (October 11, 2018). The Pilot Program implemented authorities provided under FIRRMA that expand the scope of transactions subject to CFIUS jurisdiction to include certain non-controlling investments in U.S. businesses involved in critical technologies. The Pilot Program also implemented a provision in FIRRMA allowing CFIUS to require declarations, which the Pilot Program requires for transactions that fall within its scope.

The Pilot Program commenced on November 10, 2018, and was in effect through February 12, 2020. It ended on February 13, 2020, when the omnibus FIRRMA regulations were implemented. See 85 Fed. Reg. 3112 (January 17, 2020). Under the Pilot Program and consistent with FIRRMA, CFIUS conducted 30-day "assessments" of declarations. Upon conclusion of an assessment CFIUS could take one of four actions: (1) complete all action with respect to a transaction (*i.e.*, clear it to proceed); (2) determine that CFIUS is unable to complete action with respect to the transaction on the basis of the declaration; (3) request that the parties to the transaction file a written notice; or (4) initiate a unilateral review of the transaction.

Information on transactions subject to the Pilot Program is included in the summary data at Section B and the data on declarations at Section A (which also includes information on non-Pilot Program declarations submitted on or after February 13, 2020).

This Annual Report

This CFIUS Annual Report ("Annual Report" or "Report") covers transactions filed with CFIUS in calendar year 2020, and describes the CFIUS process after full implementation of FIRRMA. Among other things, FIRRMA includes new reporting requirements that became effective 18 months after the enactment of FIRRMA (*i.e.*, on February 13, 2020).

SECTION I: COVERED TRANSACTIONS

Introduction

This section of the Annual Report has been prepared in accordance with the following information requirements under Section 721(m) and as applicable for the reporting period (calendar year 2020):

- A. a list of all notices filed and all reviews or investigations of covered transactions completed during the period, with
 - i. a description of the outcome of each review or investigation, including whether an agreement was entered into or condition was imposed under Section 721(I)(3)(A) with respect to the transaction being reviewed or investigated, and whether the President took any action under this section with respect to that transaction;
 - ii. basic information on each party to each such transaction;
 - iii. the nature of the business activities or products of the United States business with which the transaction was entered into or intended to be entered into; and
 - iv. information about any withdrawal from the process.
- B. specific, cumulative, and, as appropriate, trend information on the numbers of filings, investigations, withdrawals, and decisions or actions by the President under Section 721;
- C. cumulative and, as appropriate, trend information on the business sectors involved in the filings which have been made, and the countries from which the investments have originated;
- D. information on whether companies that withdrew a notice to the Committee in accordance with Section 721(b)(1)(C)(ii) later refiled such notices, or, alternatively, abandoned the transaction;
- E. the types of security arrangements and conditions the Committee has used to mitigate national security concerns about a transaction, including a discussion of the methods that the Committee and any lead agency are using to determine compliance with such arrangements or conditions;
- F. a detailed discussion of all perceived adverse effects of covered transactions on the national security or critical infrastructure of the United States that the Committee will take into account in its deliberations during the period before delivery of the next report, to the extent possible;
- G. statistics on compliance plans conducted and actions taken by the Committee under Section 721(I)(6), including subparagraph (D) of Section 721(I)(6), during that period, a general assessment of the compliance of parties with agreements entered into and conditions imposed under Section 721(I)(3)(A) that are in effect during that period, including a description of any actions taken by the Committee to impose penalties or initiate a unilateral review pursuant to Section 721(b)(1)(D)(iii), and any recommendations for improving the enforcement of such agreements and conditions;

- H. cumulative and, as appropriate, trend information on the number of declarations filed under Section 721(b)(1)(C)(v), the actions taken by the Committee in response to those declarations, the business sectors involved in those declarations, and the countries involved in those declarations;
- a description of
 - i. the methods used by the Committee to identify non-notified and non-declared transactions under Section 721(b)(1)(H);
 - ii. potential methods to improve such identification and the resources required to do so; and
 - iii. the number of transactions identified through the process established under that subsection during the reporting period and the number of such transactions flagged for further review;
- J. a summary of the hiring practices and policies of the Committee pursuant to Section 721(k)(4); and
- K. a list of the waivers granted by the Committee under Section 721(b)(1)(C)(v)(IV)(bb)(CC).

Sub-section 721(m)(4)(B) specifies that the classified version the Annual Report include the following information, as applicable:

L. if the Committee recommended that the President suspend or prohibit a covered transaction because the transaction threatened to impair the national security of the United States, a notification to Congress of the recommendation.

Additionally, Section 721(m) specifies that the unclassified version of the Annual Report include the following information, as applicable:

- the number of notices submitted under Section 721(b)(1)(C)(i);
- the number of declarations submitted under Section 721(b)(1)(C)(v) and the number of such declarations that were required under subclause (IV) of Section 721(b)(1)(C)(v);
- the number of declarations submitted under Section 721(b)(1)(C)(v) for which the Committee required resubmission as notices under Section 721(b)(1)(C)(i);
- the average number of days that elapsed between submission of a declaration under Section 721(b)(1)(C)(v) and the acceptance of the declaration by the Committee;
- the median and average number of days that elapsed between acceptance of a declaration by the Committee and a response described in Section 721(b)(1)(C)(v)(III);

- information on the time it took the Committee to provide comments on, or to accept, notices submitted under Section 721(b)(1)(C)(i), including—
 - the average number of business days that elapsed between the date of submission of a draft notice and the date on which the Committee provided written comments on the draft notice;
 - the average number of business days that elapsed between the date of submission of a formal written notice and the date on which the Committee accepted or provided written comments on the formal written notice; and
 - if the average number of business days for a response by the Committee reported under the prior sub-bullets exceeded 10 business days—
 - an explanation of the causes of such delays, including whether such delays are caused by resource shortages, unusual fluctuations in the volume of notices, transaction characteristics, or other factors; and
 - an explanation of the steps that the Committee anticipates taking to mitigate the causes of such delays and otherwise to improve the ability of the Committee to provide comments on, or to accept, notices within 10 business days;
 - the number of reviews or investigations conducted under Section 721(b);
 - the number of investigations that were subject to an extension under Section 721(b)(2)(C)(ii);
 - information on the duration of those reviews and investigations, including the median and average number of days required to complete those reviews and investigations;
 - the number of notices submitted under Section 721(b)(1)(C)(i) and declarations submitted under Section 721(b)(1)(C)(v) that were rejected by the Committee;
 - the number of such notices and declarations that were withdrawn by a party to the covered transaction;
 - the number of such withdrawals that were followed by the submission of a subsequent such notice or declaration relating to a substantially similar covered transaction; and
 - such other specific, cumulative, or trend information that the Committee determines is advisable to provide for an assessment of the time required for reviews and investigations of covered transactions under this section.

Sections II and III of the Report below address other information requirements under Section 721(m) relating to critical technologies and foreign direct investment in the United States by countries that boycott Israel or do not ban terrorist organizations.

A. Information Regarding 2020 Covered Transaction Declarations

From January 1, 2020 through February 12, 2020, declarations were available only for transactions that fell within the specific scope of the Pilot Program.² Starting on February 13, 2020, any transaction³ could be notified to CFIUS by declaration or notice, including certain transactions subject to mandatory filing requirements.

During the reporting period, declarations were mandatory for control transactions and certain non-controlling investments in U.S. businesses that produce, design, test, manufacture, fabricate, or develop one or more critical technologies, consistent with definitions set forth in FIRRMA. Additionally, declarations became mandatory on February 13, 2020 for certain covered transactions if the transaction involved an investment that resulted in the acquisition, directly or indirectly, of a substantial interest in a "TID U.S. business" by a foreign person in which a foreign government has, directly or indirectly, a substantial interest.

Under FIRRMA, CFIUS is authorized to take the following actions after assessment of submitted declarations:

- request that the parties file a written notice;
- inform the parties that the Committee is unable to complete action with respect to the transaction on the basis of the declaration;
- initiate a unilateral review; or
- notify the parties that the Committee has completed all action under Section 721.

CFIUS conducted an assessment and took one of the actions outlined above (or, in one case, granted a withdrawal) with respect to 126 declarations of covered transactions (including under the Pilot Program) submitted in 2020. Two of these submissions were real estate declarations.

- Based on stipulations provided by parties, 34 declarations were subject to mandatory filing requirements.
- CFIUS requested that the parties to 28 declarations file a written notice, following an assessment.
- CFIUS informed the parties to 16 declarations that the Committee was unable to complete action.
- CFIUS notified the parties to 81 declarations that the Committee had completed all action under Section 721.

² The Pilot Program commenced on November 10, 2018 and concluded on February 12, 2020.

³ Any transaction subject to the regulations implementing FIRRMA effective as of February 13, 2020.

⁴ As defined by 31 C.F.R. § 800.248, which describes businesses involved with critical technologies, covered investment critical infrastructure, or sensitive personal data.

- The parties withdrew one declaration for business reasons. The parties to this declaration submitted a notice related to a substantially similar covered transaction in 2021.
- CFIUS did not reject any declarations.

1. Information Regarding 2020 Declarations

Table I-1 provides cumulative information regarding covered transaction declarations submitted in 2020.

Table I-1. Declarations and Withdrawals

Declarations and Withdrawals, 2018-2020						
Year	Number of Declarations	Declarations Withdrawn				
2018	20	1				
2019	94	1				
2020	126	1				
Total	240	3				

Table I-2 on the following pages provides a breakdown by subsector and by the three most recent reporting years for the covered declarations cumulatively filed with CFIUS from 2018 through 2020.

Table I-2. Covered Declarations by Business Sector of U.S. Companies, 2018-2020⁵

6.000.000	4-Digit	3-Digit NAICS Category 2020		3-Digit	% of 3	-Digit Corresp	onding NAIC	S Code ⁷
Business Sector	NAICS	NAICS	3-Digit NAICS Category	Declarations ⁶	2020	2019	2018	2018-2020
Metal Ore Mining	2122	212	Mining (except Oil and Gas)	1	50%	N/A	N/A	50%
Nonmetallic Mineral Mining and Quarrying	2123	212	Mining (except Oil and Gas)	1	50%	N/A	N/A	50%
Support Activities for Mining	2131	213	Support Activities for Mining	1	100%	N/A	N/A	100%
Electric Power Generation, Transmission and Distribution	2211	221	Utilities	13	93%	100%	N/A	94%
Water, Sewage and Other Systems	2213	221	Utilities	1	7%	0%	N/A	6%
Building Equipment Contractors	2382	238	Specialty Trade Contractors	1	100%	N/A	N/A	100%
Basic Chemical Manufacturing	3251	325	Chemical Manufacturing	0	0%	100%	100%	70%
Pharmaceutical and Medicine Manufacturing	3254	325	Chemical Manufacturing	3	100%	0%	0%	30%
Glass and Glass Product Manufacturing	3272	327	Nonmetallic Mineral Product Manufacturing	2	67%	N/A	N/A	67%
Other Nonmetallic Mineral Product Manufacturing	3279	327	Nonmetallic Mineral Product Manufacturing	1	33%	N/A	N/A	33%
Steel Product Manufacturing from Purchased Steel	3312	331	Primary Metal Manufacturing	2	100%	N/A	N/A	100%
Forging and Stamping	3321	332	Fabricated Metal Product Manufacturing	1	33%	0%	N/A	25%

⁵ Throughout the report, figures may not add up to 100 percent due to rounding in presenting summary data.

⁶ Does not include real estate declarations.

⁷ Some declarations submitted under the Pilot Program in 2018 and 2019 included multiple NAICS codes.

Annual An	4-Digit	3-Digit	220000000000000000000000000000000000000	2020	% of 3	-Digit Corresp	onding NAIC	S Code ⁷
Business Sector	NAICS	NAICS	3-Digit NAICS Category	Declarations ⁶	2020	2019	2018	2018-2020
Machine Shops; Turned Product; and Screw, Nut, and Bolt Manufacturing	3327	332	Fabricated Metal Product Manufacturing	1	33%	0%	N/A	25%
Other Fabricated Metal Product Manufacturing	3329	332	Fabricated Metal Product Manufacturing	1	33%	100%	N/A	50%
Industrial Machinery Manufacturing	3332	333	Machinery Manufacturing	0	0%	38%	N/A	23%
Commercial and Service Industry Machinery Manufacturing	3333	333	Machinery Manufacturing	3	60%	50%	N/A	54%
Metalworking Machinery Manufacturing	3335	333	Machinery Manufacturing	1	20%	0%	N/A	8%
Engine, Turbine, and Power Transmission Equipment Manufacturing	3336	333	Machinery Manufacturing	0	0%	13%	N/A	8%
Other General Purpose Machinery Manufacturing	3339	333	Machinery Manufacturing	1	20%	0%	N/A	8%
Computer and Peripheral Equipment Manufacturing	3341	334	Computer and Electronic Product Manufacturing	6	38%	28%	17%	29%
Communications Equipment Manufacturing	3342	334	Computer and Electronic Product Manufacturing	2	13%	20%	67%	22%
Semiconductor and Other Electronic Component Manufacturing	3344	334	Computer and Electronic Product Manufacturing	6	38%	35%	17%	35%
Navigational, Measuring, Electromedical, and Control Instruments Manufacturing	3345	334	Computer and Electronic Product Manufacturing	2	13%	16%	0%	15%
Electrical Equipment Manufacturing	3353	335	Electrical Equipment, Appliance, and Component Manufacturing	0	0%	33%	0%	18%
Other Electrical Equipment and Component Manufacturing	3359	335	Electrical Equipment, Appliance, and Component Manufacturing	3	100%	67%	100%	82%

Markett Access	4-Digit	4-Digit 3-Digit		2020	% of 3	-Digit Corresp	onding NAIC	S Code ⁷
Business Sector	NAICS	NAICS	3-Digit NAICS Category	Declarations ⁶	2020	2019	2018	2018-2020
Motor Vehicle Manufacturing	3361	336	Transportation Equipment Manufacturing	2	17%	0%	0%	3%
Motor Vehicle Parts Manufacturing	3363	336	Transportation Equipment Manufacturing	1	8%	0%	0%	1%
Aerospace Product and Parts Manufacturing	3364	336	Transportation Equipment Manufacturing	7	58%	81%	100%	79%
Ship and Boat Building	3366	336	Transportation Equipment Manufacturing	1	8%	0%	0%	1%
Other Transportation Equipment Manufacturing	3369	336	Transportation Equipment Manufacturing	1	8%	19%	0%	16%
Other Miscellaneous Manufacturing	3399	339	Miscellaneous Manufacturing	1	100%	N/A	N/A	100%
Metal and Mineral (except Petroleum) Merchant Wholesalers	4235	423	Merchant Wholesalers, Durable Goods	1	100%	N/A	N/A	100%
Farm Product Raw Material Merchant Wholesalers	4245	424	Merchant Wholesalers, Nondurable Goods	1	100%	N/A	N/A	100%
Rail Transportation	4821	482	Rail Transportation	1	100%	N/A	N/A	100%
Deep Sea, Coastal, and Great Lakes Water Transportation	4831	483	Water Transportation	1	100%	N/A	N/A	100%
Pipeline Transportation of Natural Gas	4862	486	Pipeline Transportation	1	100%	N/A	N/A	100%
Support Activities for Road Transportation	4884	488	Support Activities for Transportation	1	100%	N/A	N/A	100%
Software Publishers	5112	511	Publishing Industries (except Internet)	10	100%	N/A	N/A	100%
Other Telecommunications	5179	517	Telecommunications	1	100%	N/A	N/A	100%
Data Processing, Hosting, and Related Services	5182	518	Data Processing, Hosting, and Related Services	6	100%	N/A	N/A	100%
Nondepository Credit Intermediation	5222	522	Credit Intermediation and Related Services	i	100%	N/A	N/A	100%

Santa and	4-Digit	-Digit 3-Digit		2020	% of 3	-Digit Corresp	onding NAIC	S Code ⁷
Business Sector	NAICS	NAICS	3-Digit NAICS Category	Declarations ⁶	2020	2019	2018	2018-2020
Securities and Commodity Contracts Intermediation and Brokerage	5231	523	Securities, Commodity Contracts, and Other Financial Investments and Related activities	1	33%	N/A	N/A	33%
Other Financial Investment Activities	5239	523	Securities, Commodity Contracts, and Other Financial Investments and Related activities	2	67%	N/A	N/A	67%
Insurance Carriers	5241	524	Insurance Carriers and Related Activities	1	50%	N/A	N/A	50%
Agencies, Brokerages, and Other Insurance Related Activities	5242	524	Insurance Carriers and Related Activities	1	50%	N/A	N/A	50%
Lessors of Real Estate	5311	531	Real Estate	2	67%	N/A	N/A	67%
Activities Related to Real Estate	5313	531	Real Estate	1	33%	N/A	N/A	33%
Architectural, Engineering, and Related Services	5413	541	Professional, Scientific, and Technical Services	2	9%	0%	0%	5%
Computer Systems Design and Related Services	5415	541	Professional, Scientific, and Technical Services	11	50%	0%	0%	28%
Management, Scientific, and Technical Consulting Services	5416	541	Professional, Scientific, and Technical Services	3	14%	0%	0%	8%
Scientific Research and Development Services	5417	541	Professional, Scientific, and Technical Services	6	27%	100%	100%	59%
Employment Services	5613	561	Administrative and Support Services	1	100%	N/A	N/A	100%
Technical and Trade Schools	6115	611	Educational Services	1	100%	N/A	N/A	100%
Other Personal Services	8129	812	Personal and Laundry Services	1	100%	N/A	N/A	100%
Space Research and Technology	9271	927	Space Research and Technology	1	100%	N/A	N/A	100%

2. Declarations by Country or Economy, 2018-2020

Table I-3 organizes declarations from 2018 through 2020 by country or geographic economy. Investors from Japan accounted for the largest proportion of declarations for the three-year period with 15.4 percent (37 declarations). Investors from Canada and the United Kingdom accounted for the secondand third-most declarations from 2018 to 2020 with 13.2 percent (34 declarations) and 10 percent (24 declarations), respectively. Canadian investors accounted for the most declarations in 2020.

Table I-3. Declarations by Acquirer Home Country or Geographic Economy, 2018-2020

Declarations by Acquirer Home Country or Economy, 2018-2020							
Country/Economy	2018	2019	2020	Total			
Australia	0	0	2	2			
Belgium	0	0	2	2			
Bermuda	0	2	1	3			
Brazil	0	0	ì	1			
British Virgin Islands	0	0	1	1			
Canada	2	12	20	34			
Cayman Islands	0	5	3	8			
Chile	0	0	1	1			
China	0	3	-5	8			
Colombia	0	1	0	1			
Finland	0	0	3	3			
France	1	2	5	8			
Germany	2	7	10	19			
Guernsey	0	1	2	3			
Hong Kong ⁸	1	0	1	2			
India	Ö	1	2	3			
Ireland	0	4	0	4			
Israel	0	0	3	3			
Italy	0	1	1	2			
Japan	5	14	18	37			
Jersey	1	3	1	5			
Luxembourg	0	4	1	5			
Malaysia	2	0	1	3			

⁸ In relevant part, Executive Order 13936 (EO) on Hong Kong Normalization (85 Fed. Reg. 43413 (July 17, 2020)) eliminates differential treatment between Hong Kong and China for purposes of this Report from the date of the EO forward (July 14, 2020). Accordingly, for CFIUS cases concluding from July 14, 2020 forward, any transaction for which Hong Kong is identified as the origin geographic economy of the foreign acquirer is reported as originating from China. Conversely, for CFIUS cases that concluded prior to July 14, 2020, any transaction for which Hong Kong is identified as the origin geographic economy, including references to historic data, will continue to be reported as originating from Hong Kong.

CFIUS - ANNUAL REPORT TO CONGRESS - CY 2020

Dec	larations by Acquirer H	ome Country or Econo	omy, 2018-2020	
Mauritius	0	1	0	1
Netherlands	0	2	1	3
New Zealand	0	0	1	1
Qatar	0	0	2	2
Russia	1	0	1	2
Saudi Arabia	0	0	2	2
Singapore	1	3	4	8
South Korea	0	9	4	13
Spain	0	0	1	1
Sweden	0	2	7	9
Switzerland	3	2	2	7
Taiwan	0	2	2	4
Thailand	0	1	0	1
UAE	0	1	3	4
United Kingdom	-1	11	12	24
Total	20	94	126	240

3. Information on Committee Turnaround for Acceptance

For declarations submitted in 2020, the average number of business days that elapsed between the date of submission and the date on which the Committee accepted the declaration was 4.7 days.

The following table provides information on median and average number of days required to take action on declarations in 2020.

Table I-4. Average and Median Days to Complete Reviews and Investigations

For Covered Declarations in 2020						
Average Calendar Days	29.8					
Median Calendar Days	30					

4. Waivers Granted of Mandatory Filing Requirement

Section 721(b)(1)(C)(v)(IV)(bb)(CC) gives the Committee the ability to waive the requirement to submit a declaration for a transaction involving the acquisition, directly or indirectly, of a substantial interest in a U.S. business by a foreign person in which a foreign government has, directly or indirectly, a substantial interest. The Committee may waive the requirement if the Committee determines that the foreign person demonstrates that the investments of the foreign person are not directed by a foreign government and the foreign person has a history of cooperation with the Committee.

In 2020, the Committee did not waive this requirement for any transaction.

B. Information Regarding 2020 Covered Transaction Notices

Table I-5 below provides a list of all 187 written notices of transactions that were filed with CFIUS in 2020⁹ and that CFIUS determined to be "covered transactions" under 31 C.F.R. part 800, "pilot program covered transactions" under 31 C.F.R. part 801, or "covered real estate transactions" under 31 C.F.R. part 802 (collectively referred to herein as covered transactions). The table sets forth information regarding the acquirer and the U.S. business or U.S. real estate that is the subject of the transaction, including the nature of the business activities or products, and details on any withdrawal.

- CFIUS conducted a "review" with respect to the 187 notices of covered transactions that were filed in 2020.
- CFIUS conducted a subsequent "investigation" with respect to 88 of those 187 notices.
- CFIUS concluded action on 16 of the 187 notices after adopting mitigation measures pursuant to Section 721 to resolve national security concerns. CFIUS adopted mitigation measures to address residual national security concerns with respect to 3 notices that were voluntarily withdrawn and the transactions were abandoned. Separately, in letters issued by Treasury granting the withdrawal and abandonment for 3 notices, conditions were imposed. However, these did not involve National Security Agreements (NSAs). Measures were imposed to mitigate interim risk with respect to one notice filed in 2020.
- 29 of the 187 notices were withdrawn. In 15 of these instances, the parties filed a new notice in 2020. In six of these instances, the parties filed a new notice in 2021. In seven of these instances, the parties withdrew the notice and abandoned the transaction after either CFIUS informed the parties that it was unable to identify mitigation measures that would resolve its national security concerns or it proposed mitigation measures that the parties chose not to accept. In one of these instances, the parties withdrew their notice and abandoned the transaction for commercial reasons unrelated to CFIUS review.
- CFIUS rejected one of the 187 notices due to a material change in the transaction.
- The President issued an order prohibiting the acquisition of musical.ly, a Cayman Islands company, by ByteDance, Ltd., a Cayman Islands company, to the extent that Musical.ly or any of Musical.ly's assets are used in furtherance or support of, or relating to, Musical.ly's activities in interstate commerce in the United States.
- No investigations were subject to an extension under Section 721(b)(2)(C)(ii)(I) (which allows for one 15-day extension of the investigation period in extraordinary circumstances).

⁹ In a limited number of instances, notices were filed at the end of 2019 and accepted for review in 2020. Those notices are accounted for in this Report.

C. Specific, Cumulative, and Trend Data for Covered Transactions, Withdrawals, and Investigations

From 2011 through 2020, companies filed 1,668 notices of transactions that CFIUS determined to be subject to CFIUS jurisdiction under Section 721. Of these 1,668 notices, approximately 1.5 percent (25 notices) were withdrawn during the review stage. Approximately 52 percent (863 notices) resulted in an investigation, and of these approximately 16 percent (262 notices) were withdrawn during the investigation stage. Withdrawal of a notice is a function of the particular facts and circumstances of the specific transaction being reviewed by the Committee and is not indicative of a trend.

As shown in Table I-5, the number of notices of transactions subject to CFIUS jurisdiction increased from 111 in 2011 to 187 in 2020. The proportion of notices proceeding to investigation in 2020 was approximately 47 percent, down from approximately 49 percent of notices in 2019. While the number of notices filed in 2020 decreased from 2019, the overall number of transactions reviewed or assessed by the Committee increased substantially, due to the introduction of declarations as a method for filing any type of transaction with the Committee.

Apart from a general correlation between the number of notices and general economic conditions—that is, when economies are strong, transaction quantity tends to increase—the information in the table below should not be interpreted as indicative of any particular CFIUS trends. CFIUS considers each transaction on a case-by-case basis, and the disposition of any particular case—be it withdrawal, closing in review or investigation, or presidential decision—depends on the particular facts and circumstances of that case.

Table I-5. Covered Transactions, Withdrawals, and Presidential Decisions, 2011-2020

Covered Transactions, Withdrawals, and Presidential Decisions* 2011-2020								
Year	Number of Notices	Notices Withdrawn During Review	Number of Investigations	Notices Withdrawn After Commencement of Investigation	Presidentia Decisions			
2011	111	1	40	5	0			
2012	114	2	45	20	1			
2013	97	3	49	5	0			
2014	147	3	52	9	0			
2015	143	3	67	10	0			
2016	172	6	79	21	1			
2017	237	4	172	70	1			
2018	229	2	158	64	1			
2019	231	0	113	30	1			
2020	187	1	88	28	1			
Total	1668	25	863	262	6			

^{*} This table reports on the disposition of cases based upon the year in which the transaction was filed with CFIUS. Please see Section E on page 39 for a discussion of reasons for which parties may seek to withdraw a notice.

1. Committee Turnaround of Comments, Acceptance, Notices

Despite case processing challenges associated with COVID-19, the Committee met its obligations with regards to providing comments on and accepting notices.

For notices filed in 2020, the average number of business days that elapsed between the date of submission of a draft notice and the date on which the Committee provided written comments on the draft notice was 7.7 days, less than the 10 day deadline applicable under Section 721.¹⁰

For notices filed in 2020, the average number of business days that elapsed between the date of submission of a formal written notice and the date on which the Committee accepted the formal written notice was 9.1 days, less than the 10 day deadline applicable under Section 721.

The following table provides information on median and average number of days required to complete reviews and investigations in 2020.

Table I-6. Average and Median Days to Complete Reviews and Investigations

For Covered Transactions in 2020	Average Calendar Days	Median Calendar Days
Closing in review	45	45
Closing in investigation	86	9111

¹⁰ This number is inclusive of all draft notices filed in 2020 regardless of whether the parties made a stipulation. Under FIRRMA and the CFIUS regulations that went into effect on February 13, 2020, the Committee shall provide comments within 10 business days of the submission of a notice if the parties stipulate that the transaction is covered under the CFIUS regulations.

¹¹This number may exceed 90 calendar days in some cases because, in certain circumstances, the 45th calendar day of a review or an investigation can fall on a Saturday, Sunday, or public holiday. In those cases, the next business day is considered the final day of the review or investigation.

D. Covered Notices by Business Sector and Country

1. Covered Notices by Business Sector of U.S. Companies, 2011-2020

The notices of covered transactions filed with CFIUS from 2011 through 2020 involved a wide range of industries. ¹² Approximately three-fourths of the notices were in either the Manufacturing sector (666 notices, or 40 percent) or the Finance, Information, and Services sector (617 notices, or 37 percent). The remainder of the notices were in the Mining, Utilities, and Construction sector (240 notices, or 14 percent) and the Wholesale Trade, Retail Trade, and Transportation sector (145 notices, or 9 percent). These figures, and those in the tables below and in Section I.D.2 of this Report, reflect the number of notices filed with CFIUS and are not adjusted to account for those transactions that were the subject of more than one notice—*i.e.*, where the original notice was withdrawn and then refiled, as discussed in Section I.E of this Report.

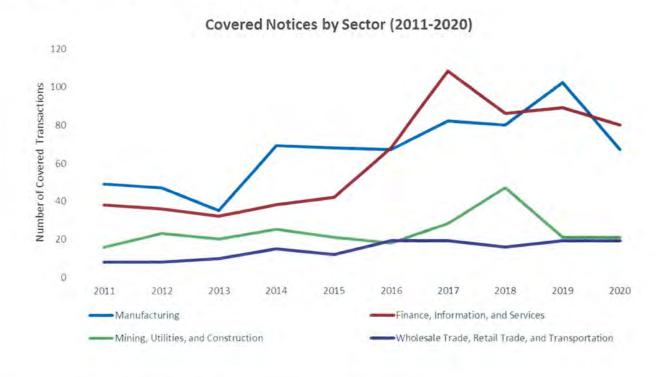
The following table and chart provide data by sector and by calendar year of the 1,668 covered transaction notices filed with CFIUS from 2011 through 2020. In 2020 the relative proportions of notices in each sector did not change dramatically, although the lead sector did change. The greatest number of transactions occurred in the Finance, Information, and Services sector, accounting for 43 percent of transactions, compared to 39 percent of transactions in 2019. In 2019, the greatest number of transactions occurred in the Manufacturing sector. The proportion of notices in the Manufacturing sector decreased from 44 percent in 2019 to 36 percent in 2020. The proportion of notices in the Mining, Utilities, and Construction sector increased from 9 percent in 2019 to 11 percent in 2020. The proportion of notices in the Wholesale Trade, Retail Trade, and Transportation sector remained the lowest, at 10 percent in 2020.

¹² In this Report, industry sectors and subsectors are defined using 2012 and 2017 North American Industry Classification System (NAICS) codes of the target company. Whenever possible, the NAICS code assigned to each target company is based upon information provided by the parties in the notice. If no NAICS code was provided, CFIUS determined the most appropriate NAICS code using publicly available information.

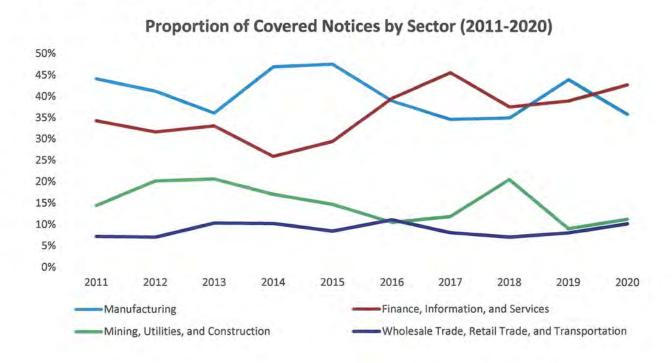
Table I-7. Covered Notices by Sector and Year, 2011-2020

		Finance,	24-2-1000-5	Wholesale Trade,	
Year	Manufacturing	Information, and Services	Mining, Utilities, and Construction	Retail Trade, and Transportation	Tota
2011	49 (44%)	38 (34%)	16 (14%)	8 (7%)	111
2012	47 (41%)	36 (32%)	23 (20%)	8 (7%)	114
2013	35 (36%)	32 (33%)	20 (21%)	10 (10%)	97
2014	69 (47%)	38 (26%)	25 (17%)	15 (10%)	147
2015	68 (48%)	42 (29%)	21 (15%)	12 (8%)	143
2016	67 (39%)	68 (40%)	18 (10%)	19 (11%)	172
2017	82 (35%)	108 (46%)	28 (12%)	19 (8%)	237
2018	80 (35%)	86 (38%)	47 (21%)	16 (7%)	229
2019	102 (44%)	89 (39%)	21 (9%)	19 (8%)	231
2020	67 (36%)	80 (43%)	21 (11%)	19 (10%)	187
Total	666 (40%)	617 (37%)	240 (14%)	145 (9%)	1668

Graph I-1. Covered Notices by Sector and Year (2011-2020)



Graph I-2. Proportion of Covered Notices by Sector and Year (2011-2020)



Manufacturing Sector

In 2020, the Manufacturing sector accounted for 36 percent or 67 of the 187 CFIUS notices. Within Manufacturing, the subsector with the most notices remained Computer and Electronic Product Manufacturing, accounting for 42 percent (28 notices). The other significant subsector was Chemical Manufacturing, accounting for 13 percent (9 notices).

Table I-8. Covered Notices from the Manufacturing Sector, 2018-2020

(Chapter in	NAICS Code	2020 Notices		% of Total Manufacturing		
Manufacturing			2020	2019	2018	2018-2020
Food Manufacturing	311	1	1%	1%	0%	1%
Textile Mills	313	0	0%	3%	6%	3%
Paper Manufacturing	322	0	0%	1%	1%	1%
Chemical Manufacturing	325	9	13%	11%	18%	14%
Plastics and Rubber Products Manufacturing	326	0	0%	1%	4%	2%
Nonmetallic Mineral Product Manufacturing	327	1	1%	2%	3%	2%
Primary Metal Manufacturing	331	2	3%	1%	4%	2%
Fabricated Metal Product Manufacturing	332	4	6%	5%	1%	4%
Machinery Manufacturing	333	6	9%	8%	10%	9%
Computer and Electronic Product Manufacturing	334	28	42%	38%	35%	38%
Electrical Equipment, Appliance, and Component Manufacturing	335	6	9%	16%	9%	12%
Transportation Equipment Manufacturing	336	6	9%	14%	10%	11%
Miscellaneous Manufacturing	339	4	6%	0%	0%	2%

Finance, Information, and Services Sector

In 2020, the Finance, Information, and Services sector accounted for 43 percent or 80 of the 187 CFIUS notices. Within this sector, Professional, Scientific, and Technical Services continued to be the largest subsector, accounting for 36 percent (29 notices). Other significant subsectors included Publishing Industries (except Internet), accounting for 18 percent (14 notices), and Telecommunications, accounting for 11 percent (9 notices).

Table I-9. Covered Notices from the Finance, Information, and Services Sector, 2018-2020

Finance, Information, and	NAICS Code	2020 Notices	% of Total Finance, Information, and Services			
Services			2020	2019	2018	2018-2020
Publishing Industries (except Internet)	511	14	18%	8%	12%	12%
Telecommunications	517	9	11%	12%	17%	14%
Data Processing, Hosting, and Related Services	518	5	6%	6%	6%	6%
Other Information Services	519	3	4%	6%	6%	5%
Credit Intermediation and Related Activities	522	0	0%	3%	0%	1%
Securities, Commodity Contracts, and Other Financial Investments and Related Activities	523	2	3%	7%	3%	4%
Insurance Carriers and Related Activities	524	3	4%	2%	3%	3%
Funds, Trusts, and Other Financial Vehicles	525	1	1%	1%	1%	1%
Real Estate	531	3	4%	3%	3%	4%
Professional, Scientific, and Technical Services	541	29	36%	42%	29%	36%
Management of Companies and Enterprises	551	1	1%	2%	5%	3%
Administrative and Support Services	561	3	4%	3%	6%	4%
Waste Management and Remediation Services	562	1	1%	0%	2%	1%
Educational Services	611	3	4%	1%	3%	3%
Ambulatory Health Care Services	621	2	3%	1%	1%	2%
Personal and Laundry Services	812	1	1%	2%	0%	1%
Religious, Grantmaking, Civic, Professional, and Similar Organizations	813	0	0%	0%	1%	0%

Mining, Utilities, and Construction Sector

In 2020, the Mining, Utilities, and Construction sector accounted for 11 percent or 21 of the 187 CFIUS notices. Within this sector, the Utilities subsector accounted for 86 percent of the sector (18 notices). The Oil and Gas Extraction and Mining (except Oil and Gas) subsectors were the only other subsectors with CFIUS notices in 2020.

Table I-10. Covered Notices from the Mining, Utilities, and Construction Sector, 2018-2020

Mining, Utilities, and	NAICS	2020 Notices	% of Total Mining, Utilities, and Construction			
Construction	Code		2020	2019	2018	2018-2020
Crop Production	111	0	0%	5%	0%	1%
Oil and Gas Extraction	211	2	10%	10%	11%	10%
Mining (except Oil and Gas)	212	1	5%	10%	4%	6%
Support Activities for Mining	213	0	0%	5%	6%	4%
Utilities	221	18	86%	71%	66%	72%
Heavy and Civil Engineering Construction	237	0	0%	0%	6%	3%
Specialty Trade Contractors	238	0	0%	0%	6%	3%

Wholesale Trade, Retail Trade, and Transportation Sector

In 2020, the Wholesale Trade, Retail Trade, and Transportation sector accounted for 10 percent or 19 of the 187 CFIUS notices. Within this sector, Support Activities for Transportation remained the largest subsector, accounting for 37 percent (7 notices). Merchant Wholesalers, Durable Goods continued its decline, accounting for 16 percent (three notices). The other significant subsectors were Health and Personal Care Stores and Accommodation, accounting for 11 percent (two notices) each.

Table I-11. Covered Notices from the Wholesale, Retail Trade, and Transportation Sector, 2018-2020

Wholesale Trade, Retail	NAICS Code	2020 Notices	% of Total Wholesale Trade, Retail Trade, and Transportation			
Trade, and Transportation			2020	2019	2018	2018-2020
Merchant Wholesalers, Durable Goods	423	3	16%	26%	44%	28%
Merchant Wholesalers, Nondurable Goods	424	1	5%	0%	0%	2%
Health and Personal Care Stores	446	2	11%	0%	6%	6%
Clothing and Clothing Accessories Stores	448	1	5%	0%	0%	2%
Miscellaneous Store Retailers	453	0	0%	5%	0%	2%
Nonstore Retailers	454	1	5%	5%	0%	4%
Rail Transportation	482	0	0%	5%	0%	2%
Transit and Ground Passenger Transportation	485	0	0%	5%	0%	2%
Pipeline Transportation	486	1	5%	16%	13%	11%
Support Activities for Transportation	488	7	37%	26%	25%	30%
Warehousing and Storage	493	1	5%	5%	13%	7%
Accommodation	721	2	11%	5%	0%	6%

CFIUS - ANNUAL REPORT TO CONGRESS - CY 2020 Covered Notices by Business Sector of U.S. Companies, 2018-2020

Table I-12 on the following pages provides a breakdown by subsector and by the three most recent reporting years for the covered notices cumulatively filed with CFIUS from 2018 through 2020.

Table I-12. Covered Notices by Business Sector of U.S. Companies, 2018-2020

	4-Digit	3-Digit	2.01.11.11.12.2	2020	% of 3-	Digit Corresp	onding NAIC	S Code ¹³
Business Sector	NAICS	NAICS	3-Digit NAICS Category	Notices	2020	2019	2018	2018-2020
Vegetable and Melon Farming	1112	111	Crop Production	0	N/A	100%	N/A	100%
Oil and Gas Extraction	2111	211	Oil and Gas Extraction	2	100%	100%	100%	100%
Coal Mining	2121	212	Mining (except Oil and Gas)	0	0%	0%	50%	20%
Metal Ore Mining	2122	212	Mining (except Oil and Gas)	0	0%	100%	50%	60%
Nonmetallic Mining and Quarrying	2123	212	Mining (except Oil and Gas)	1	100%	0%	0%	20%
Support Activities for Mining	2131	213	Support Activities for Mining	0	N/A	100%	100%	100%
Electric Power Generation, Transmission and Distribution	2211	221	Utilities	18	100%	93%	97%	97%
Natural Gas Distribution	2212	221	Utilities	0	0%	7%	0%	2%
Water, Sewage and Other Systems	2213	221	Utilities	0	0%	0%	3%	2%
Utility System Construction	2371	237	Heavy and Civil Engineering Construction	0	N/A	N/A	67%	67%
Highway, Street, and Bridge Construction	2373	237	Heavy and Civil Engineering Construction	0	N/A	N/A	33%	33%
Foundation, Structure, and Building Exterior Contractors	2381	238	Specialty Trade Contractors	0	N/A	N/A	67%	67%
Building Equipment Contractors	2382	238	Specialty Trade Contractors	0	N/A	N/A	33%	33%
Fruit and Vegetable Preserving and Specialty Food Manufacturing	3114	311	Food Manufacturing	0	0%	100%	N/A	50%
Animal Slaughtering and Processing	3116	311	Food Manufacturing	1	100%	0%	N/A	50%
Fiber, Yarn, and Thread Mills	3131	313	Textile Mills	0	N/A	33%	20%	25%

¹³ For cells marked "N/A," there were no notices corresponding to the 3-digit NAICS code for the given time period.

Lancon Control	4-Digit	3-Digit	igit	2020	% of 3-Digit Corresponding NAICS Code ¹³				
Business Sector	NAICS	NAICS	3-Digit NAICS Category	Notices	2020	2019	2018	2018-2020	
Fabric Mills	3132	313	Textile Mills	0	N/A	0%	80%	50%	
Textile and Fabric Finishing and Fabric Coating Mills	3133	313	Textile Mills	0	N/A	67%	0%	25%	
Pulp, Paper, and Paperboard Mills	3221	322	Paper Manufacturing	0	N/A	0%	100%	50%	
Converted Paper Product Manufacturing	3222	322	Paper Manufacturing	0	N/A	100%	0%	50%	
Basic Chemical Manufacturing	3251	325	Chemical Manufacturing	3	33%	27%	36%	32%	
Resin, Synthetic Rubber, and Artificial Synthetic Fibers and Filaments Manufacturing	3252	325	Chemical Manufacturing	2	22%	18%	14%	18%	
Pesticide, Fertilizer, and Other Agricultural Chemical Manufacturing	3253	325	Chemical Manufacturing	O	0%	0%	7%	3%	
Pharmaceutical and Medicine Manufacturing	3254	325	Chemical Manufacturing	3	33%	36%	43%	38%	
Other Chemical Product and Preparation Manufacturing	3259	325	Chemical Manufacturing	1	11%	18%	0%	9%	
Plastics Product Manufacturing	3261	326	Plastics and Rubber Products Manufacturing	0	N/A	0%	67%	50%	
Rubber Product Manufacturing	3262	326	Plastics and Rubber Products Manufacturing	0	N/A	100%	33%	50%	
Clay Product and Refractory Manufacturing	3271	327	Nonmetallic Mineral Product Manufacturing	0	0%	50%	0%	20%	
Glass and Glass Product Manufacturing	3272	327	Nonmetallic Mineral Product Manufacturing	0	0%	50%	50%	40%	
Other Nonmetallic Mineral Product Manufacturing	3279	327	Nonmetallic Mineral Product Manufacturing	1	100%	0%	50%	40%	
Iron and Steel Mills and Ferroalloy Manufacturing	3311	331	Primary Metal Manufacturing	0	0%	0%	33%	17%	

And Principles of the Paris	4-Digit	3-Digit	3-Digit	2020	% of 3-	Digit Corresp	onding NAIC	S Code ¹³
Business Sector	NAICS	NAICS	3-Digit NAICS Category	Notices	2020	2019	2018	2018-2020
Alumina and Aluminum Production and Processing	3313	331	Primary Metal Manufacturing	0	0%	0%	67%	33%
Nonferrous Metal (except Aluminum) Production and Processing	3314	331	Primary Metal Manufacturing	2	100%	100%	0%	50%
Forging and Stamping	3321	332	Fabricated Metal Product Manufacturing	1	25%	0%	0%	10%
Architectural and Structural Metals Manufacturing	3323	332	Fabricated Metal Product Manufacturing	0	0%	20%	0%	10%
Hardware Manufacturing	3325	332	Fabricated Metal Product Manufacturing	0	0%	20%	0%	10%
Coating, Engraving, Heat Treating, and Allied Activities	3328	332	Fabricated Metal Product Manufacturing	1	25%	40%	100%	40%
Other Fabricated Metal Product Manufacturing	3329	332	Fabricated Metal Product Manufacturing	2	50%	20%	0%	30%
Agriculture, Construction, and Mining Machinery Manufacturing	3331	333	Machinery Manufacturing	0	0%	13%	0%	5%
Industrial Machinery Manufacturing	3332	333	Machinery Manufacturing	1	17%	50%	0%	23%
Commercial and Service Industry Machinery Manufacturing	3333	333	Machinery Manufacturing	0	0%	25%	50%	27%
Ventilation, Heating, Air- Conditioning, and Commercial Refrigeration Equipment Manufacturing	3334	333	Machinery Manufacturing	0	0%	0%	13%	5%
Metalworking Machinery Manufacturing	3335	333	Machinery Manufacturing	0	0%	13%	25%	14%
Engine, Turbine, and Power Transmission Equipment Manufacturing	3336	333	Machinery Manufacturing	1	17%	0%	13%	9%

Shakes and a	4-Digit	3-Digit	To be discussed in the second	2020	% of 3-Digit Corresponding NAICS Code ¹³			
Business Sector	NAICS	NAICS	3-Digit NAICS Category	Notices	2020	2019	2018	2018-2020
Other General Purpose Machinery Manufacturing	3339	333	Machinery Manufacturing	4	67%	0%	0%	18%
Computer and Peripheral Equipment Manufacturing	3341	334	Computer and Electronic Product Manufacturing	2	7%	10%	21%	13%
Communications Equipment Manufacturing	3342	334	Computer and Electronic Product Manufacturing	7	25%	15%	14%	18%
Audio and Video Equipment Manufacturing	3343	334	Computer and Electronic Product Manufacturing	0	0%	0%	7%	2%
Semiconductor and Other Electronic Component Manufacturing	3344	334	Computer and Electronic Product Manufacturing	13	46%	64%	36%	51%
Navigational, Measuring, Electromedical, and Control Instruments Manufacturing	3345	334	Computer and Electronic Product Manufacturing	6	21%	10%	21%	17%
Electrical Equipment Manufacturing	3353	335	Electrical Equipment, Appliance, and Component Manufacturing	2	33%	25%	38%	31%
Other Electrical Equipment and Component Manufacturing	3359	335	Electrical Equipment, Appliance, and Component Manufacturing	4	67%	75%	50%	69%
Motor Vehicle Manufacturing	3361	336	Transportation Equipment Manufacturing	1	17%	0%	13%	7%
Motor Vehicle Parts Manufacturing	3363	336	Transportation Equipment Manufacturing	0	0%	14%	13%	11%
Aerospace Product and Parts Manufacturing	3364	336	Transportation Equipment Manufacturing	3	50%	71%	63%	64%
Railroad Rolling Stock Manufacturing	3365	336	Transportation Equipment Manufacturing	1	17%	0%	13%	7%
Other Transportation Equipment Manufacturing	3369	336	Transportation Equipment Manufacturing	1	17%	14%	0%	11%
Medical Equipment and Supplies Manufacturing	3391	339	Miscellaneous Manufacturing	4	100%	N/A	N/A	100%

	4-Digit	3-Digit	2 2 2 2 2 2 2 2 2 2 2 2 2 2 2 2 2 2 2 2	2020	% of 3-	Digit Correspo	onding NAIC	S Code ¹³
Business Sector	NAICS	NAICS	3-Digit NAICS Category	Notices	2020	2019	2018	2018-2020
Professional and Commercial Equipment and Supplies Merchant Wholesalers	4234	423	Merchant Wholesalers, Durable Goods	o	0%	60%	43%	40%
Household Appliances and Electrical and Electronic Goods Merchant Wholesalers	4236	423	Merchant Wholesalers, Durable Goods	1	33%	40%	57%	47%
Machinery, Equipment, and Supplies Merchant Wholesalers	4238	423	Merchant Wholesalers, Durable Goods	1	33%	0%	0%	7%
Miscellaneous Durable Goods Merchant Wholesalers	4239	423	Merchant Wholesalers, Durable Goods	1	33%	0%	0%	7%
Grocery and Related Product Merchant Wholesalers	4244	424	Merchant Wholesalers, Nondurable Goods	1	100%	N/A	N/A	100%
Health and Personal Care Stores	4461	446	Health and Personal Care Stores	2	100%	N/A	100%	100%
Jewelry, Luggage, and Leather Goods Stores	4483	448	Clothing and Clothing Accessories Stores	1	100%	N/A	N/A	100%
Other Miscellaneous Store Retailers	4539	453	Miscellaneous Store Retailers	0	N/A	100%	N/A	100%
Electronic Shopping and Mail- Order Houses	4541	454	Nonstore Retailers	1	100%	0%	N/A	50%
Direct Selling Establishments	4543	454	Nonstore Retailers	0	0%	100%	N/A	50%
Rail Transportation	4821	482	Rail Transportation	0	N/A	100%	N/A	100%
Other Transit and Ground Passenger Transportation	4859	485	Transit and Ground Passenger Transportation	0	N/A	100%	N/A	100%
Pipeline Transportation of Crude Oil	4861	486	Pipeline Transportation	0	0%	33%	100%	50%
Pipeline Transportation of Natural Gas	4862	486	Pipeline Transportation	1	100%	0%	0%	17%
Other Pipeline Transportation	4869	486	Pipeline Transportation	0	0%	67%	0%	33%

distribution.	4-Digit	3-Digit		2020	% of 3-	Digit Correspo	onding NAIC	S Code ¹³
Business Sector	NAICS	NAICS	3-Digit NAICS Category	Notices	2020	2019	2018	2018-2020
Support Activities for Air Transportation	4881	488	Support Activities for Transportation	4	57%	20%	25%	38%
Support Activities for Water Transportation	4883	488	Support Activities for Transportation	1	14%	60%	75%	44%
Freight Transportation Arrangement	4885	488	Support Activities for Transportation	2	29%	20%	0%	19%
Warehousing and Storage	4931	493	Warehousing and Storage	1	100%	100%	100%	100%
Newspaper, Periodical, Book, and Directory Publishers	5111	511	Publishing Industries (except Internet)	3	21%	0%	0%	10%
Software Publishers	5112	511	Publishing Industries (except Internet)	11	79%	100%	100%	90%
Wired Telecommunications Carriers	5171	517	Telecommunications	1	11%	0%	0%	3%
Wired or Wireless Telecommunications	5173	517	Telecommunications	6	67%	55%	60%	60%
Satellite Telecommunications	5174	517	Telecommunications	î	11%	27%	20%	20%
Other Telecommunications	5179	517	Telecommunications	1	11%	18%	20%	17%
Data Processing, Hosting, and Related Services	5182	518	Data Processing, Hosting, and Related Services	5	100%	100%	100%	100%
Other Information Services	5191	519	Other Information Services	3	100%	100%	100%	100%
Nondepository Credit Intermediation	5222	522	Credit Intermediation and Related Activities	0	N/A	67%	N/A	67%
Activities Related to Credit Intermediation	5223	522	Credit Intermediation and Related Activities	0	N/A	33%	N/A	33%
Securities and Commodity Contracts Intermediation and Brokerage	5231	523	Securities, Commodity Contracts, and Other Financial Investments and Related Activities	1	50%	17%	33%	27%
Other Financial Investment Activities	5239	523	Securities, Commodity Contracts, and Other Financial Investments and Related Activities	1	50%	83%	67%	73%
Insurance Carriers	5241	524	Insurance Carriers and Related Activities	1	33%	50%	100%	63%

and the second	4-Digit	3-Digit	A STATE OF THE STA	2020	% of 3-	Digit Corresp	onding NAIC	S Code ¹³
Business Sector	NAICS	NAICS	3-Digit NAICS Category	Notices	2020	2019	2018	2018-2020
Agencies, Brokerages, and Other Insurance Related Activities	5242	524	Insurance Carriers and Related Activities	2	67%	50%	0%	38%
Other Investment Pools and Funds	5259	525	Funds, Trusts, and Other Financial Vehicles	1	100%	100%	100%	100%
Lessors of Real Estate	5311	531	Real Estate	1	33%	33%	67%	44%
Activities Related to Real Estate	5313	531	Real Estate	2	67%	67%	33%	56%
Architectural, Engineering, and Related Services	5413	541	Professional, Scientific, and Technical Services	10	34%	19%	28%	26%
Computer Systems Design and Related Services	5415	541	Professional, Scientific, and Technical Services	9	31%	32%	44%	35%
Management, Scientific, and Technical Consulting Services	5416	541	Professional, Scientific, and Technical Services	2	7%	8%	4%	7%
Scientific Research and Development Services	5417	541	Professional, Scientific, and Technical Services	5	17%	32%	12%	22%
Advertising, Public Relations, and Related Services	5418	541	Professional, Scientific, and Technical Services	1	3%	3%	8%	4%
Other Professional, Scientific, and Technical Services	5419	541	Professional, Scientific, and Technical Services	2	7%	5%	4%	5%
Management of Companies and Enterprises	5511	551	Management of Companies and Enterprises	1	100%	100%	100%	100%
Employment Services	5613	561	Administrative and Support Services	0	0%	0%	20%	9%
Business Support Services	5614	561	Administrative and Support Services	1	33%	0%	0%	9%
Travel Arrangement and Reservation Services	5615	561	Administrative and Support Services	1	33%	0%	0%	9%
Investigation and Security Services	5616	561	Administrative and Support Services	1	33%	100%	60%	64%
Other Support Services	5619	561	Administrative and Support Services	0	0%	0%	20%	9%

Salariana.	4-Digit	3-Digit	Carl management	2020	% of 3-	Digit Correspo	onding NAIC	S Code ¹³
Business Sector	NAICS	NAICS	3-Digit NAICS Category	Notices	2020	2019	2018	2018-2020
Waste Treatment and Disposal	5622	562	Waste Management and Remediation Services	0	0%	N/A	100%	67%
Remediation and Other Waste Management Services	5629	562	Waste Management and Remediation Services	1	100%	N/A	0%	33%
Elementary and Secondary Schools	6111	611	Educational Services	0	0%	100%	0%	14%
Technical and Trade Schools	6115	611	Educational Services	0	0%	0%	100%	43%
Educational Support Services	6117	611	Educational Services	3	100%	0%	0%	43%
Offices of Physicians	6211	621	Ambulatory Health Care Services	1	50%	0%	0%	25%
Outpatient Care Centers	6214	621	Ambulatory Health Care Services	0	0%	100%	0%	25%
Medical and Diagnostic Laboratories	6215	621	Ambulatory Health Care Services	1	50%	0%	0%	25%
Other Ambulatory Health Care Services	6219	621	Ambulatory Health Care Services	0	0%	0%	100%	25%
Traveler Accommodation	7211	721	Accommodation	2	100%	100%	N/A	100%
Other Personal Services	8129	812	Personal and Laundry Services	1	100%	100%	N/A	100%
Business, Professional, Labor, Political, and Similar Organizations	8139	813	Religious, Grantmaking, Civic, Professional, and Similar Organizations	0	N/A	N/A	100%	100%

2. Covered Notices by Country or Economy, 2018-2020

Table I-13 organizes covered notices from 2018 through 2020 by the acquirer's home country or geographic economy. For this three-year period acquisitions by investors from China accounted for 15 percent (97 notices), the largest proportion of notices filed. Investors from Japan, Canada, and France ranked second, third, and fourth, respectively, in terms of the number of notices filed from 2018 to 2020 with 14.8 percent, 9.7 percent, and 7 percent (96, 63, and 45 notices). In 2020, the highest number of notices were from Japanese investors, accounting for 10.2 percent (19 notices).

Table I-13. Covered Notices by Acquirer Home Country or Geographic Economy, 2018- 2020

Country/Economy	2018	2019	2020	Total
Australia	4	11	10	25
Austria	1	4	0	5
Belgium	1	0	0	1
Bermuda	2	2	1	5
Brazil	0	0	2	2
British Virgin Islands	0	0	1	1
Canada	29	23	11	63
Cayman Islands	2	2	5	9
Chile	0	0	1	1
China	55	25	17	97
Colombia	0	1	0	1
Czech Republic	0	0	1	1
Denmark	3	2	2	7
Fiji	2	0	0	2
Finland	0	0	2	2
France	21	13	11	45
Germany	12	13	7	32
Guernsey	1	4	3	8
Hong Kong	0	4	3	7
India	4	3	6	13
Ireland	1	1	2	4
Israel	5	2	6	13
Italy	3	3	3	9
Japan	31	46	19	96
Jersey	1	0	3	4
Kuwait	0	0	1	1

CFIUS - ANNUAL REPORT TO CONGRESS - CY 2020

Country/Economy	2018	2019	2020	Total
Lebanon	0	0	1	1
Luxembourg	0	1	5	6
Malaysia	1	0	1	2
Netherlands	5	6	6	17
Norway	0	0	1	1
Philippines	0	0	1	1
Portugal	0	1	4	5
Qatar	1	1	2	4
Russia	6	1	0	7
Saudi Arabia	1	3	0	4
Singapore	5	10	10	25
South Africa	1	0	1	2
South Korea	4	10	2	16
Spain	2	2	3	7
Sweden	9	7	10	26
Switzerland	2	4	2	8
Taiwan	4	4	4	12
Thailand	0	1	0	1
The Bahamas	0	1	0	1
Turkey	2	2	1	5
UAE	3	4	2	9
United Kingdom	5	13	14	32
Vietnam	0	1	0	1
Total	229	231	187	647

Table I-14 on the following pages shows the geographic concentration of notices in each of the four listed industry sectors for the period 2018 to 2020. The Finance, Information, and Services and Manufacturing sectors each accounted for approximately 39 percent of all notices. The Mining, Utilities, and Construction sector accounted for approximately 14 percent, and the Wholesale Trade, Retail Trade, and Transportation sector accounted for approximately 8 percent. Notices from Canada, China, and Japan, which together accounted for approximately 40 percent of the notices from 2018 to 2020, were generally consistent with this distribution across sectors, although notices from Canada were disproportionately high in the Mining, Utilities, and Construction sector.

Table I-14. Covered Notices by Acquirer Home Country or Economy and Target Sector, 2018-2020

Country/Economy	Finance, Information, and Services	Manufacturing	Mining, Utilities, and Construction	Wholesale Trade, Retail Trade, and Transportation	Total
Australia	16	2	4	3	25
Austria	1	4	0	0	5
Belgium	1	0	0	0	1
Bermuda	1	1	0	3	5
Brazil	0	1	0	1	2
British Virgin Islands	1	0	0	0	1
Canada	24	11	20	8	63
Cayman Islands	3	4	0	2	9
Chile	0	1	0	0	1
China	30	48	12	7	97
Colombia	0	0	1	0	1
Czech Republic	1	0	0	0	1
Denmark	1	2	3	1	7
Fiji	2	0	0	0	2
Finland	2	0	0	0	2
France	26	11	5	3	45
Germany	10	17	3	2	32
Guernsey	6	2	0	0	8
Hong Kong	0	6	0	1	7
India	7	6	0	0	13
Ireland	1	3	0	0	4
Israel	4	7	2	0	13
Italy	3	5	0	1	9
Japan	41	39	9	7	96

Country/Economy	Finance, Information, and Services	Manufacturing	Mining, Utilities, and Construction	Wholesale Trade, Retail Trade, and Transportation	Total
Jersey	2	1	0	1	4
Kuwait	1	0	0	0	1
Lebanon	0	0	0	1	1
Luxembourg	1	4	0	1	6
Malaysia	1	1	0	0	2
Netherlands	3	7	7	0	17
Norway	0	1	0	0	1
Philippines	1	0	0	0	1
Portugal	0	0	5	0	5
Qatar	1	1	O	2	4
Russia	6	1	0	0	7
Saudi Arabia	0	4	0	0	4
Singapore	16	5	3	1	25
South Africa	1	1	0	0	2
South Korea	2	8	3	3	16
Spain	4	1	2	0	7
Sweden	14	9	1	2	26
Switzerland	0	5	3	0	8
Taiwan	1	9	0	2	12
Thailand	0	1	0	0	1
The Bahamas	1	0	0	0	1
Turkey	0	3	2	0	5
UAE	6	1	2	0	9
United Kingdom	13	15	2	2	32
Vietnam	0	1	0	0	1
Total	255	249	89	54	647

E. Withdrawn Notices

Parties may withdraw a notice after acceptance by the Committee only if the Committee approves a written request for withdrawal from the parties. Over time, parties have requested withdrawals for a number of reasons. For example, in some cases in which the parties are unable to address all of the Committee's outstanding national security concerns within the initial review period or subsequent investigation period, the parties might request to withdraw and refile their notice to provide themselves with additional time to answer questions or to attempt to resolve the Committee's national security concerns via a mitigation agreement. In other cases, the parties might request to withdraw and refile their notice because a material change in the terms of the transaction warrants the filing of a new notice. In still other cases, the parties might request to withdraw their notice because they are abandoning the transaction for commercial reasons, or because the parties do not want to abide by CFIUS's proposed mitigation, or in light of a CFIUS determination to refer the matter to the President. The Committee has established processes to track, when appropriate, the status of a withdrawn transaction or interim protections to address specific national security concerns identified during the review or investigation of the withdrawn transaction.

In 2020, CFIUS approved the withdrawal of 29 notices. Parties withdrew one notice during the review period and withdrew 28 notices after the commencement of the investigation period. In 15 of these instances, the parties filed a new notice in 2020; CFIUS concluded action in three of those cases. In seven of these instances the parties withdrew their notice and abandoned their transaction after either CFIUS informed them that it was unable to identify mitigation measures that would resolve the national security risk posed by the transaction or it proposed mitigation measures that the parties chose not to accept. In one of these instances, the parties withdrew their notice and abandoned the transaction for commercial reasons unrelated to CFIUS review. In six of these instances, the parties filed a new notice in 2021.

As noted above, the number of withdrawals is a function of the specific facts and circumstances of the particular transactions reviewed by the Committee.

F. Mitigation Measures and Conditions

Section 721(I), as amended by FIRRMA, provides that the Committee may use measures to mitigate national security risks both in cases for which CFIUS concludes action (i.e., clears the case to proceed) and in cases for which a party to the transaction has voluntarily chosen to abandon the transaction. In 2020, CFIUS adopted mitigation measures and conditions with respect to 23 notices of covered transactions (approximately 12 percent of the total number of 2020 notices):

- For transactions filed in 2020, CFIUS concluded action after adopting mitigation measures with respect to 16 notices of covered transactions (approximately 9 percent of the 2020 notices). Five CFIUS agencies served as the U.S. Government signatories to these measures.
- CFIUS adopted mitigation measures to address residual national security concerns with respect
 to 3 notices (approximately 2 percent of the total number of 2020 notices) that were voluntarily
 withdrawn and abandoned. Three CFIUS agencies served as the USG signatories to these
 measures.
 - Separately, in letters issued by Treasury granting the withdrawal and abandonment for 3 notices, conditions were imposed. However, these did not involve NSAs.
- Measures were imposed to mitigate interim risk with respect to one notice filed in 2020.¹⁴

Committee member agencies have adopted practices and procedures to evaluate and ensure that parties to a covered transaction remain in compliance with any risk mitigation measures and conditions under Section 721 that CFIUS adopts. For all mitigation measures and conditions executed since FINSA became effective, and continuing as explicitly directed under FIRRMA, Treasury, as Chair of CFIUS, has designated at least one USG signatory to a mitigation measure as a lead agency for monitoring compliance with that measure. Lead agencies carry out their monitoring responsibilities on behalf of the Committee and regularly report back to the Committee. In addition, in cases where mitigation measures and conditions were entered into before FIRRMA's effective date, signatories also regularly report to the Committee on compliance with those measures. As described below, all lead agencies for monitoring mitigation compliance have implemented practices and processes to carry out their responsibilities.

Mitigation measures and conditions negotiated and adopted in 2020 required the businesses involved to take specific and verifiable actions, including, for example:

- prohibiting or limiting the transfer or sharing of certain intellectual property, trade secrets, or technical knowledge;
- establishing guidelines and terms for handling existing or future USG contracts, USG customer information, and other sensitive information;
- ensuring that only authorized persons have access to certain technology; that only authorized
 persons have access to U.S. Government, company, or customer information; and that the
 foreign acquirer not have direct or indirect access to systems that hold such information;

¹⁴ Note that the transaction which involved an interim mitigation order was eventually resolved with a withdrawal and abandonment NSA under a separate notice number.

- ensuring that only U.S. citizens handle certain products and services, and ensuring that certain activities and products are located only in the United States;
- establishing a Corporate Security Committee and other mechanisms to ensure compliance with all required actions, including the appointment of a U.S. Government -approved security officer and/or member of the board of directors and requirements for security policies, annual reports, and independent audits;
- notifying, for approval, security officers or relevant U.S. Government parties in advance of foreign national visits to the U.S. business;
- security protocols to ensure the integrity of goods or software sold to the U.S. Government;
- notifying customers regarding the change of ownership;
- assurances of continuity of supply to the U.S. Government for defined periods, and notification
 and consultation prior to taking certain business decisions, reserving certain rights for the U.S.
 Government in the event that the company decides to exit a business line; establishing meetings
 to discuss business plans that might affect U.S. Government supply or raise national security
 considerations;
- exclusion of certain sensitive assets from the transaction;
- ensuring that only authorized vendors supply certain products or services;
- prior notification to and approval by relevant U.S. Government parties in connection with any increase in ownership or rights by the foreign acquirer; and
- divestiture by the foreign acquirer of all or part of the U.S. business.

CFIUS agencies use a variety of means to monitor and enforce compliance by the companies that are subject to the measures, including:

- periodic reporting to U.S. Government agencies by the companies;
- on-site compliance reviews by U.S. Government agencies;
- third-party audits or monitors when provided for by the terms of the mitigation measures; and

¹⁵ Divestiture of all of a U.S. business is an option parties may consent to in lieu of a referral to the President and typically effectuated through a withdrawal of the notice and abandonment of the transaction. For this reason, such divestitures are not included in data on cases cleared with mitigation.

 investigations and remedial actions if anomalies or breaches are discovered or suspected, including the imposition of penalties or unilateral initiation of another review of the covered transaction, where appropriate.

Due to the number and complexity of mitigation measures and conditions implemented to date, as a general matter individual CFIUS agencies monitor compliance through a number of internal practices and procedures, including:

- assigning staff responsibilities for the monitoring of compliance;
- designing tracking systems to monitor required reports; and
- instituting internal instructions and procedures to ensure that in-house expertise is drawn upon to analyze compliance with measures.

G. Perceived Adverse Effects of Covered Transactions

Section 721(m) requires that this Annual Report include a detailed discussion of all perceived adverse effects of covered transactions on the national security or critical infrastructure of the United States that the Committee will take into account in its deliberations during the period before delivery of the next report, to the extent possible. In reviewing a covered transaction, CFIUS evaluates all relevant national security considerations identified by its member agencies during the pendency of the case and does not conclude action on a covered transaction if there are unresolved national security concerns.

As discussed in the Guidance Concerning the National Security Review Conducted by CFIUS, which CFIUS published in the Federal Register on December 8, 2008, and which remains relevant for the reporting period of this Report, the transactions that CFIUS has thus far reviewed continue to present a broad range of national security considerations. ¹⁶ CFIUS examines the national security considerations to determine whether, in light of the specific facts and circumstances related to the transaction, the transaction would adversely affect national security and pose a national security risk. Among the considerations presented by transactions reviewed by CFIUS are the following:

Covered control transactions or covered investments in U.S. businesses that:

- provide products and services to an agency or agencies of the U.S. Government, or state and local authorities that have functions that are relevant to national security;
- provide products or services that could expose national security vulnerabilities, including
 potential cyber security concerns, or create vulnerability to sabotage or espionage. This
 includes consideration of whether the covered transaction will increase the risk of exploitation
 of the particular U.S. business's position in the supply chain;
- have operations, or produce or supply products or services, the security of which may have implications for U.S. national security, such as businesses potentially involving critical infrastructure; businesses that involve various aspects of energy production, including extraction, generation, transmission, and distribution; businesses that affect the national transportation system; and businesses that could significantly and directly affect the U.S. financial system;
- have access to classified information or sensitive government or government contract information, including information about employees;
- are in the defense, security, and national security-related law enforcement sectors;
- are involved in activities related to weapons and munitions manufacturing, aerospace, satellite, and radar systems;
- produce certain types of advanced technologies that may be useful in defending, or in seeking to impair, U.S. national security, which may include businesses engaged in the design and

¹⁶ See 73 Fed. Reg. 74567 (Dec. 8, 2008).

production of equipment or components that have both commercial and military applications. Such transactions have included, for example, businesses engaged in the design, production, or provision of goods and services involving network and data security. They have also included businesses that produce semiconductor manufacturing equipment, design integrated circuits, and fabricate integrated circuits, in light of the fact that semiconductors are an enabling technology for a range of national security critical devices, systems, and functions. They have also included businesses that are in the biotechnology sector, given the potential military applications of such technology and the sensitivity of the information such companies may collect;

- engage in the research and development, production, or sale of technology, goods, software, or services that are subject to U.S. export controls;
- are in a field with significant national security implications where there are few alternative suppliers or where a loss in U.S. technological competitiveness would be detrimental to national security;
- with respect to the various technologies described above, could facilitate their transfer to third parties not directly related to the buyer, to the detriment of national security;
- have operations or facilities that are in proximity to military or other sensitive U.S. Government facilities;
- hold potentially sensitive data about U.S. persons and businesses that have national security importance; and/or
- otherwise facilitate foreign intelligence collection against U.S. targets.

Foreign acquisition of U.S. real estate that:

• is in proximity to military or other sensitive U.S. Government facilities.

Acquisitions or investments by foreign persons that:

- are controlled by a foreign government;
- are from a country with a record on nonproliferation and other national security-related matters that raises concerns;
- have historical records of taking or an intent to take actions that could impair U.S. national security; and/or
- have a history of doing business in sanctioned countries.

CFIUS reviews all relevant national security considerations and the particular facts and circumstances of a transaction to determine whether the transaction will pose a national security risk. Among the factors that CFIUS takes into account are the following, listed in Section 721(f):

- 1) domestic production needed for projected national defense requirements;
- the capability and capacity of domestic industries to meet national defense requirements, including the availability of human resources, products, technology, materials, and other supplies and services
- 3) the control of domestic industries and commercial activity by foreign citizens as it affects the capability and capacity of the United States to meet the requirements of national security;
- 4) the potential effects of the proposed or pending transaction on sales of military goods, equipment, or technology to any country
 - a. identified by the Secretary of State¹⁷
 - i. under section 6(j) of the Export Administration Act of 1979, as a country that supports terrorism;
 - ii. under section 6(I) of the Export Administration Act of 1979, as a country of concern regarding missile proliferation; or
 - iii. under section 6(m) of the Export Administration Act of 1979, as a country of concern regarding the proliferation of chemical and biological weapons;
 - b. identified by the Secretary of Defense as posing a potential regional military threat to the interests of the United States; or
 - c. listed under section 309(c) of the Nuclear Non-Proliferation Act of 1978 on the "Nuclear Non-Proliferation-Special Country List" (15 C.F.R. Part 778, Supplement No. 4) or any successor list;
- 5) the potential effects of the proposed or pending transaction on United States international technological leadership in areas affecting United States national security;
- 6) the potential national security-related effects on United States critical infrastructure, including major energy assets;
- 7) the potential national security-related effects on United States critical technologies;
- 8) whether the covered transaction is a foreign government-controlled transaction, as determined under subsection (b)(1)(B) of Section 721;
- 9) as appropriate, and particularly with respect to transactions requiring an investigation under subsection (b)(1)(B) of Section 721, a review of the current assessment of:

¹⁷ While the Export Administration Act of 1979 was repealed and replaced with the Export Control Act of 2018, CFIUS continues to take into account the same national security factors identified under Section 721 (f) of the Defense Production Act as reflected in the currently applicable successor laws.

- a. the adherence of the subject country to nonproliferation control regimes, including treaties and multilateral supply guidelines, which shall draw on, but not be limited to, the annual report on "Adherence to and Compliance with Arms Control, Nonproliferation and Disarmament Agreements and Commitments," required by section 403 of the Arms Control and Disarmament Act;
- b. the relationship of such country with the United States, specifically on its record on cooperating in counter-terrorism efforts, which shall draw on, but not be limited to, the report of the President to Congress under section 7120 of the Intelligence Reform and Terrorism Prevention Act of 2004 [unclassified]; and
- c. the potential for transshipment or diversion of technologies with military applications, including an analysis of national export control laws and regulations;
- 10) the long-term projection of United States requirements for sources of energy and other critical resources and materials; and
- 11) such other factors as the President or the Committee may determine to be appropriate, generally or in connection with a specific review or investigation.

In future reporting periods, CFIUS will continue to take into account these national security considerations and to consider whether the transactions may have had the above-listed or any other adverse effects.

H. Compliance Plans and Assessment of Compliance with Mitigation Agreements and Conditions

Section 721(m) directs the Committee to report on the statistics on compliance plans conducted and actions taken by the Committee under subsection (I)(6) of Section 721, including subparagraph (D) of that subsection, during that period, a general assessment of the compliance of parties with agreements entered into and conditions imposed under subsection (I)(3)(A) of Section 721 that are in effect during that period, including a description of any actions taken by the Committee to impose penalties or initiate a unilateral review pursuant to subsection (b)(1)(D)(iii) of Section 721, and any recommendations for improving the enforcement of such agreements and conditions.

Of the mitigation agreements and conditions entered into by the Committee, 166 are currently being monitored. Six mitigation agreements and conditions were modified materially in 2020. All of the 19 mitigation agreements that were entered into for transactions filed in 2020 had compliance plans.

For each of the agreements monitored by the Committee, CFIUS and the monitoring agencies have worked to ensure a satisfactory level of compliance by the parties. The Committee has not determined that there were major violations of any mitigation agreements or conditions in effect during 2020. The Committee did not assess or impose penalties or initiate a unilateral review of a transaction pursuant to Section 721(b)(1)(D)(iii) during 2020. Remediation activities were instituted for three agreements during the reporting period following minor violations. The Committee took no other enforcement actions during the reporting period.

As a general matter, during the reporting period, where mitigation agreements in the form of NSAs negotiated and signed by the lead agency or agencies included provisions regarding a third-party monitor, the NSA also includes a provision to ensure that conflicts of interest do not arise.

CFIUS will continue engaging with parties subject to mitigation agreements or conditions and independent monitors to improve compliance, engaging more broadly with industry and advisors and practitioners to encourage a culture of compliance, and increasing staff resources dedicated to monitoring and enforcement activities.

I. Non-Notified Transactions

CFIUS utilized various methods to identify non-notified/non-declared transactions in 2020 including interagency referrals, tips from the public, media reports, commercial databases, and congressional notifications.

Potential methods for improving the identification of non-notified/non-declared transactions include increased training and attention of staff across CFIUS member agencies to help increase coordination and effective identification of transactions of interest to pursue, particularly for those personnel involved in the non-notified work. Separately, increasing public awareness of the CFIUS tip mailbox hosted by the Department of the Treasury could further improve identification of non-notified transactions.

There were 117 transactions identified through the non-notified/non-declared process in 2020 that were put forward to the Committee for consideration. From the transactions identified, 17 transactions resulted in a request for filing.

J. Committee Hiring

Following the Committee's implementation of FIRRMA, all CFIUS member agencies designated or intend to designate an Assistant Secretary, or an equivalent official, who is appointed by the President, by and with the advice and consent of the Senate, to carry out such Committee duties as the member of the Committee may retain or delegate.

The Committee also acknowledges and is implementing special hiring authority pursuant to subsection (k)(4)(b). The interagency focus on hiring has included posting job announcements and utilizing direct hire authority to attract qualified candidates with transferrable skills and at various levels from a variety of relevant backgrounds.

SECTION II: CRITICAL TECHNOLOGIES

Introduction

This section of the Annual Report has been prepared in accordance with Section 721(m)(3), which requires:

- "(A) an evaluation of whether there is credible evidence of a coordinated strategy by one or more countries or companies to acquire United States companies involved in research, development, or production of critical technologies for which the United States is a leading producer;
- (B) an evaluation of whether there are industrial espionage activities directed or directly assisted by foreign governments against private United States companies aimed at obtaining commercial secrets related to critical technologies; and
- (C) a description of the technologies recommended by the chairperson under subsection (a)(6)(B) of Section 721 for identification under the interagency process set forth in section 1758(a) of the Export Control Reform Act of 2018."

Definitions & Methodologies

For subsection II-A, CFIUS provides the United States Intelligence Community (USIC) with a list of transactions involving one or more critical technologies (collectively "the 2020 critical technology transactions") that the USIC analyzes to determine which transactions, if any, meet this Report's definition of a coordinated strategy, as defined in the Appendix. The definition of "critical technologies" is set forth in FIRRMA and the CFIUS regulations. See the Appendix for this definition. "Critical technology companies" are U.S. companies that CFIUS identified for this section of the Report involved in research, development, or production of critical technologies. The Appendix also provides the approach used to conduct the analyses required under Section 721 related to critical technologies. Finally, the Appendix lists the agencies and other entities that participated in preparing this section of the Report.

A. Whether There Is Credible Evidence of a Coordinated Strategy to Acquire Critical Technology Companies

1. Key Judgments

A meaningful summary of the USIC assessment cannot be provided on an unclassified basis. However, the USIC considered the unclassified data included in this section in conducting its analysis.

2. Summary of Foreign M&A Activity in the United States

Using the methodology described in the Appendix, CFIUS reviewed 122 covered transactions involving acquisitions of U.S. critical technology companies in 2020. CFIUS agencies and the USIC evaluated all relevant transactions for indications of a coordinated strategy, as defined for this report, to acquire U.S. critical technologies.

3. Frequency of Activity by Countries and Companies

Table II-1 lists the originating countries for acquisitions of U.S. critical technology companies reviewed by CFIUS in 2020.

Table II-1: Foreign Acquirers of U.S. Critical Technology in 2020 Notices of Covered Transaction

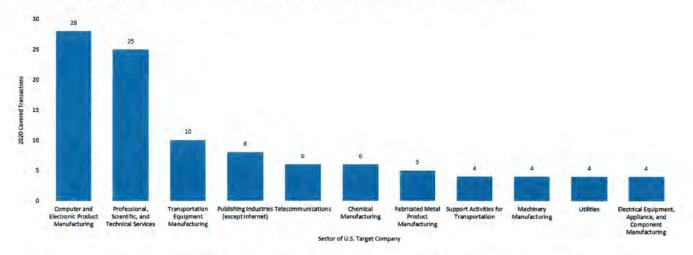
Home Country or Geographic Economy	2020
Japan	18
Sweden	10
Canada	10
Germany	9
United Kingdom	9
Israel	6
China	5
France	4
Guernsey	4
Luxembourg	4
Cayman Islands	3
Italy	3
Taiwan	3
Australia	3
Netherlands	3
India	2
Singapore	2
Saudi Arabia	2
Jersey	2
Switzerland	2
France	2
Ireland	2
Qatar	2
British Virgin Islands	2
Denmark	1
South Korea	1

CFIUS - ANNUAL REPORT TO CONGRESS - CY 2020

Home Country or Geographic Economy	2020	
UAE	1	
Bermuda	1	
Finland	1	
Norway	1	
Czech Republic	1	
Belgium	1	
South Africa	1	
Russia	1	

As shown in Figure II-1, the largest number of notices filed with CFIUS in 2020 involved foreign acquisitions of U.S. companies in the Computer and Electronic Product Manufacturing, Professional, Scientific, and Technical Services, Transportation Equipment Manufacturing, Publishing Industries [except Internet], Telecommunications, and Chemical Manufacturing sectors.

Figure II-1: Critical Technology Transactions by Sector of U.S. Target Company, 2020



B. Whether Foreign Governments Used Espionage Activities to Obtain Commercial Secrets Related to Critical Technologies

1. Key Finding

The USIC judges that foreign governments are extremely likely to use a range of collection methods to obtain critical U.S. technologies.

A 2018 National Counterintelligence and Security Center report to Congress stated that foreign economic and industrial espionage against the United States continues to represent a significant threat to U.S. prosperity, security, and competitive advantage. Foreign intelligence services and threat actors working on their behalf continue to represent the most persistent and pervasive cyber intelligence threat tied to economic espionage and the potential theft of U.S. trade secrets and proprietary information. Countries with closer ties to the United States have also conducted cyber espionage and other forms of intelligence collection to obtain U.S. technology. Federal research institutions,

universities, and corporations are regularly targeted	d by cyber actors seeking all manner of propi	rietary
information.		

SECTION III: FOREIGN DIRECT INVESTMENT IN THE UNITED STATES BY COUNTRIES THAT BOYCOTT ISRAEL OR DO NOT BAN TERRORIST ORGANIZATIONS

Introduction

This section of the Annual Report has been prepared in accordance with section 7(c) of FINSA (codified at 50 U.S.C. § 4565 n.), which provides:

- STUDY REQUIRED.-Before the end of the 120-day period beginning on the date of enactment of this Act and annually thereafter, the Secretary of the Treasury, in consultation with the Secretary of State and the Secretary of Commerce, shall conduct a study on foreign direct investments in the United States, especially investments in critical infrastructure and industries affecting national security, by-
 - (A) foreign governments, entities controlled by or acting on behalf of a foreign government, or persons of foreign countries which comply with any boycott of Israel; or
 - (B) foreign governments, entities controlled by or acting on behalf of a foreign government, or persons of foreign countries which do not ban organizations designated by the Secretary of State as foreign terrorist organizations.
- 2) REPORT-Before the end of the 30-day period beginning upon the date of completion of each study under paragraph (1) and thereafter in each annual report under section 721(m) of the Defense Production Act of 1950 (as added by this section), the Secretary of the Treasury shall submit a report to Congress, for transmittal to all appropriate committees of the Senate and the House of Representatives, containing the findings and conclusions of the Secretary with respect to the study described in paragraph (1), together with an analysis of the effects of such investment on the national security of the United States and on any efforts to address those effects.

A. Summary of Findings and Conclusions of Study

- Mergers with, and acquisitions of, U.S. companies (M&A), the main form of foreign direct investment into the United States, by investors from the countries described in section 7(c)(1) of FINSA that were completed between January 1, 2020, and December 31, 2020 ("subject M&A transactions"), represent a small percentage of the total number of such foreign direct investment flows into the United States.
- The value of subject M&A transactions with publicly reported values was \$17.4 billion. As described in subsection III-C below, not all publicly announced transactions are reported with dollar values, so the actual value of subject M&A transactions is greater than \$17.4 billion.
- The subject M&A transactions cover several economic sectors.
- With respect to each transaction contained in the study, CFIUS: (i) reviewed and concluded action
 under Section 721 with no unresolved national security concerns; (ii) previously reviewed and
 concluded action on a transaction that gave the foreign acquirer control of the same U.S. business;
 or (iii) reviewed the transaction through procedures that CFIUS and its member agencies follow
 regarding those transactions that are not notified to CFIUS (non-notified transactions).

B. Study Methodology

1. Identification of Relevant Countries

To identify those countries that complied with *any* boycott of Israel *at any time* in 2020, as required by the statute, the Department of the Treasury consulted with the Departments of State and Commerce. In particular, CFIUS examined the "List of Countries Requiring Cooperation with an International Boycott," published by the Department of the Treasury (pursuant to section 999 of the Internal Revenue Code)¹⁸ and reports sent to Congress by the Department of State (pursuant to section 564 of the Foreign Relations Authorization Act, FY 1994-95), and information collected by the Department of Commerce's Office of Antiboycott Compliance. Based on these sources of information, CFIUS interpreted the reporting requirement under section 7(c)(1)(A) of FINSA to apply to the following countries: Algeria, Iran, Iraq, Kuwait, Lebanon, Libya, Qatar, Saudi Arabia, Sudan, ¹⁹ Syria, the United Arab Emirates, ²⁰ and Yemen.

To identify those countries that did not ban foreign terrorist organizations *at any time* in 2020, CFIUS interpreted section 7(c)(1)(B) of FINSA to apply to countries certified by the Department of State as "not cooperating fully with United States antiterrorism efforts" (pursuant to section 40A of the Arms Export Control Act, as amended). Those countries were Cuba, Iran, North Korea, Syria, and Venezuela.²¹

2. Scope of Foreign Direct Investment

The following types of transactions are included in the study: (i) transactions notified to CFIUS under Section 721; (ii) M&A transactions that were not notified to CFIUS but that its member agencies reviewed through procedures that each agency has adopted for this purpose; and (iii) M&A transactions that resulted in an ownership stake in a U.S. company of at least 10 percent,²² as contained in the *Refinitiv* database, which is a recognized financial database.

Refinitiv database: The transaction information contained in this database includes the date of the transaction, the respective countries of origin of both the acquirer and the target company, and the economic sector of the target company. For most transactions, the database provides the transaction value and the percentage of ownership rights acquired.

CFIUS did not include in the study those transactions listed in the *Refinitiv* database that resulted in an ownership stake in a U.S. company of less than 10 percent, where data concerning the interest acquired was available.

¹⁸ 85 Fed. Reg. 7618 (Feb. 2, 2020); 85 Fed. Reg. 20028 (Apr. 9, 2020); 85 Fed. Reg. 43944 (July 20, 2020); 85 Fed. Reg. 64615 (Oct. 13, 2020). ¹⁹ In April 2021, Sudan repealed its boycott law. Because the law was in place for all of 2020, Sudan is included for purposes of this specific

reporting requirement for CY 2020.

²⁰ In late August 2020, the United Arab Emirates repealed its boycott law. Because the prior law requiring a boycott of Israel was in place for part of 2020, the United Arab Emirates is included for purposes of this specific reporting requirement for CY 2020.

²¹ 85 Fed. Reg. 33772 (June 2, 2020).

²² Foreign direct investment is generally understood to imply ownership of at least 10 percent, a benchmark used by many statistical agencies around the world, including the Department of Commerce's Bureau of Economic Analysis, the Council of Economic Advisors (Economic Report of the President), the International Monetary Fund, and the Organization for Economic Cooperation and Development. As noted in the description of the *Refinitiv* database, these sources did not always provide information regarding the acquirer's total ownership stake that it acquired in the U.S. company. Therefore, some of the transactions analyzed in this study may be portfolio investments rather than foreign direct investment.

C. Detailed Findings of Study

1. Identification of the Subject M&A Transactions

The study identified 101 M&A transactions in 2020 involving investors from Kuwait, Lebanon, Qatar, Saudi Arabia, and the United Arab Emirates, which are countries that comply with any boycott of Israel.

The study did not identify any M&A transactions in 2020 involving investors from Cuba, Iran, North Korea, Syria, or Venezuela, which are countries identified as not cooperating fully with U.S. antiterrorism efforts and which were subject to stringent economic sanctions.

73 of the 101 identified transactions had reported values. The combined value of the reported values is approximately \$17.4 billion. Data sources consulted for this study did not report, and Treasury staff were unable to determine independently, values for 28 of the 101 transactions analyzed. As a result, the value of the 101 transactions is necessarily greater than \$17.4 billion. Table III-1 shows the number and aggregate value of the transactions for each of the relevant countries.

Table III-1. Aggregate Value of Transactions

Country	2020 Transactions	Known Transaction Value (\$ million)
United Arab Emirates	49	8,558
Saudi Arabia	29	7,012
Qatar	10	1,332
Kuwait	8	323
Lebanon	5	206
Total	101	17,431

The 101 transactions represent several major sectors of the economy. Table III-2 shows the various sectors represented by the 101 transactions, noting both the number and aggregate value of the transactions for each sector. A majority of transactions in the Information Technology sector - the largest category represented - were comprised of transactions in the Application Software Industry.

Table III-2. Industries Represented

Sector	2020 Transactions	Known Transaction Value (\$ million)
Information Technology	27	5,448
Real Estate	16	624
Financials	13	5,262
Industrials	12	1,582
Health Care	10	328
Communication Services	9	1,289
Consumer Discretionary	8	1,046
Energy	4	674
Transportation	1	178
Consumer Staples	1	
Total	101	17,431

2. National Security Effects of the Subject M&A Transactions

Each of the 101 transactions was either formally reviewed by CFIUS pursuant to a voluntary notified transaction or pursuant to procedures followed by CFIUS and its member agencies regarding non-notified transactions. According to these procedures, CFIUS agencies monitor M&A activity and identify those transactions that have not been voluntarily notified to CFIUS, but which may present national security considerations.

If CFIUS believes that a non-notified transaction may raise national security considerations and may also be a covered transaction, CFIUS contacts the parties and requests additional information regarding the transaction. If CFIUS determines, after evaluating this additional information, that the transaction is covered and that it may raise national security considerations, CFIUS requests the parties file a notice. In most instances in which CFIUS has requested additional information regarding a transaction, the parties respond by filing a voluntary notice. However, should the parties decide they will not file a notice after CFIUS requests they do so, any CFIUS agency may initiate a review of the transaction.

APPENDIX

A. Definition of "Critical Technologies"

As applicable to the transactions that are the subject of this Annual Report, 31 C.F.R. part 800, defines "critical technologies" with reference to U.S. export control regulations, as they were determined to be the most reliable and accurate means of identifying critical technologies.

"§ 800.215 Critical technologies.

The term *critical technologies* means:

- (a) Defense articles or defense services covered by the United States Munitions List (USML), which is set forth in the International Traffic in Arms Regulations (ITAR) (22 C.F.R. parts 120-130);
- (b) Those items specified on the Commerce Control List (CCL) set forth in Supplement No. 1 to part 774 of the Export Administration Regulations (EAR) (15 C.F.R. parts 730-774) that are controlled pursuant to multilateral regimes (*i.e.*, for reasons of national security, chemical and biological weapons proliferation, nuclear nonproliferation, or missile technology), as well as those that are controlled for reasons relating to regional stability or surreptitious listening;
- (c) Specially designed and prepared nuclear equipment, parts and components, materials, software, and technology specified in the Assistance to Foreign Atomic Energy Activities regulations (10 C.F.R. part 810);
- (d) Nuclear facilities, equipment, and material specified in the Export and Import of Nuclear Equipment and Materials regulations (10 C.F.R. part 110);
- (e) Select agents and toxins specified in the Select Agents and Toxins regulations (7 C.F.R. part 331, 9 C.F.R. part 121, and 42 C.F.R. part 73); and
- (f) Emerging and foundational technologies controlled pursuant to section 1758 of the Export Control Reform Act of 2018 (50 U.S.C. 4817)."

B. Methodology and Data Sources Used to Assess Foreign Acquisitions of U.S. Critical Technology Companies

The definition of critical technologies contained in 31 C.F.R. 800.215 is specific to the CFIUS regulations. Therefore, for purposes of Section II of this Annual Report, CFIUS agencies responsible for administering U.S. export control regulations analyzed all covered transactions filed with CFIUS in 2020, and their agency's own internal records to identify those U.S. critical technology companies that were acquired by, or received significant investments from, foreign investors in 2020. Because each export control regulation applies to a specific type of critical technology, the amount of information that could be analyzed for Section II of this Annual Report was limited.

<u>31 C.F.R. § 800.215(a)</u>: This paragraph pertains to defense articles or defense services covered by the United States Munitions List (USML), which is set forth in the International Traffic in Arms Regulations (ITAR) (22 C.F.R. parts 120-130).

Under the provisions of the ITAR, the Department of State regulates robust registration, licensing, and compliance processes for any person, whether U.S. or foreign, involved in the export or temporary import of a defense article or defense service controlled by the ITAR. This approach enabled the Department of State to identify covered transactions in 2020 involving U.S. critical technology companies that produce defense articles or services covered under the ITAR.

<u>31 C.F.R. § 800.215(b)</u>: This paragraph pertains to those items specified on the Department of Commerce's Control List (CCL), which is set forth in Supplement No. 1 to part 774 of the Export Administration Regulations (EAR) (15 C.F.R. parts 730-774). The items on the CCL are controlled pursuant to multilateral regimes (*i.e.*, for reasons of national security, chemical and biological weapons proliferation, nuclear nonproliferation, or missile technology) as well as for reasons relating to regional stability or surreptitious listening.

<u>31 C.F.R. § 800.215(f)</u>: This paragraph pertains to emerging and foundational technologies controlled pursuant to section 1758 of the Export Control Reform Act of 2018.

Firms producing items under the regulations specified in paragraph (b) of 31 C.F.R. § 800.215 are not required to register with the Department of Commerce, but, in many cases, must obtain a license from the Department of Commerce to export those items (including "deemed exports" to foreign nationals in the United States). To identify acquisitions of companies producing items that fall under this part of the definition, the Department of Commerce analyzed all covered transactions filed with CFIUS in 2020 and its internal agency records of export license applications and commodity classification requests.

<u>31 C.F.R. § 800.215(c)</u>: This paragraph pertains to specially designed and prepared nuclear equipment, parts and components, materials, software, and technology specified in the Assistance to Foreign Atomic Energy Activities regulations (10 C.F.R. part 810).

<u>31 C.F.R. § 800.215(d)</u>: This paragraph pertains to nuclear facilities, equipment, and material specified in the Export and Import of Nuclear Equipment and Materials regulations (10 C.F.R. part 110).

The Department of Energy used a similar approach to that adopted by the Department of Commerce. This entailed comparing a list of all covered transactions filed with CFIUS in 2020 against export

authorizations issued under 10 C.F.R. part 810 and export license requests issued by the Nuclear Regulatory Commission under 10 C.F.R. part 110.

<u>31 C.F.R. § 800.215(e)</u>: This paragraph pertains to select agents and toxins specified in the Select Agents and Toxins regulations (7 C.F.R. part 331, 9 C.F.R. part 121, and 42 C.F.R. part 73).

The agents and toxins specified in this paragraph are generally subject to export controls administered by the Department of Commerce. Accordingly, the methodology used by the Department of Commerce would be the same as that described above.

C. Analyzing the Acquisitions of U.S. Critical Technology Companies

CFIUS agencies addressed parts (A) and (B) of Section 721(m)(3) of the Defense Production Act of 1950, as amended, by doing the following.

Analyzing the pattern of M&A of U.S. critical technology companies during 2020, while also considering transactions in prior years, as appropriate.

- CFIUS agencies concentrated on foreign direct investment through M&A of companies involved in all critical technologies, regardless of industry.
- CFIUS agencies did not attempt to evaluate issues relating to other avenues of foreign access to
 U.S. critical technologies, such as licensing, contracting, or other arrangements that are not
 M&A transactions.

Assessing illicit attempts by government intelligence services of major economic competitors to obtain military and dual-use critical technologies.

- CFIUS agencies did not attempt to evaluate foreign espionage in areas other than dual-use, military, or other U.S. critical technologies, or against companies not headquartered in the United States.
- In addition, CFIUS agencies reviewed available information about other countries that have historically sought information on critical technologies through the use of those countries' intelligence services.

D. Defining "Coordinated Strategy" for Purposes of Section II of this Annual Report

CFIUS agencies continue to use the following definition of "coordinated strategy."

A plan of action reflected in directed efforts developed and implemented by a foreign government, in association with one or more foreign companies, to acquire U.S. companies with critical technologies. The efforts of a single company in pursuit of business goals, absent indications of specific government direction, were not considered to be a coordinated strategy. Individual company strategies that encompass such business goals may include: entry into the U.S. market; increased market share, increased sales, access to new technologies, and diversification out of mature industries.

- Examples of suspect behaviors that could be evidence of a coordinated strategy include:
 - A pattern of actual or attempted acquisitions of U.S. firms by foreign entities;

- Evidence that specific completed or attempted acquisitions of companies with critical technologies had been ordered by foreign governments or foreign governmentcontrolled firms; and
- The provision of narrowly targeted incentives by foreign governments or foreign-controlled firms (e.g., grants, concessionary loans, or tax breaks), especially those that appear to market observers to be disproportionately generous, to acquire U.S. firms with critical technologies.

E. Participating Agencies and Entities - Section II

Department of Commerce

- Bureau of Industry and Security
- International Trade Administration
- National Telecommunications and Information Administration

Department of Energy

• National Nuclear Security Administration

Nuclear Regulatory Commission

Department of State

- Bureau of Economic and Business Affairs
- Bureau of Political-Military Affairs
- Bureau of International Security and Nonproliferation

Department of the Treasury

Intelligence Community Elements

- Office of the Director of National Intelligence, National Intelligence Council
- Air Force Office of Special Investigations
- Army Counterintelligence Center
- Central Intelligence Agency
- Defense Intelligence Agency
- Federal Bureau of Investigation, National Security Branch
- Department of Energy, Office of Intelligence and Counterintelligence
- Department of Homeland Security, Office of Intelligence and Analysis
- Department of State, Bureau of Intelligence and Research
- Department of the Treasury, Office of Intelligence and Analysis
- Marine Corps Intelligence Activity
- Office of the National Counterintelligence Executive, Community Acquisition Risk Section
- National Counterterrorism Center
- National Geospatial-Intelligence Agency
- National Security Agency
- Naval Intelligence (Office of Naval Intelligence and Naval Criminal Investigative Service)

Executive Office of the President

- Council of Economic Advisors
- National Security Council
- Office of Science and Technology Policy

This page is intentionally left blank.

